FY 2023 General Fund Analysis and Treasurer's Monthly Reports September 19, 2022



For the Month Ending August 31, 2022

Prepared by: Karen Ervin Treasurer/CFO

SECTION I

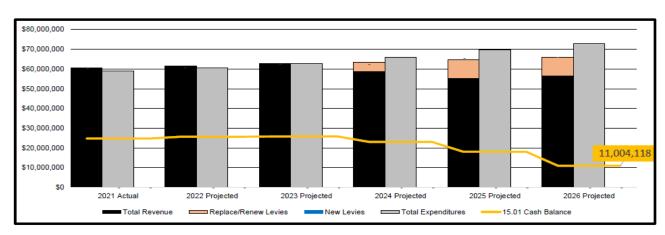
Five Year Forecast (May 31, 2022) General Fund Variance Analysis: Cash, Revenue, & Expenditure



Five-Year Forecast (FY 2022 - FY 2026)

LEBANON CITY SCHOOL DISTRICT - WARREN COUNTY

May,2022 Forecast Summary Lebanon City School District



Note: Cash balance (Line 7.020) plus any existing levy modeled as renewed or new during the forecast.

Financial Forecast	Fiscal Year	Fiscal Year	Fiscal Year	Fiscal Year	Fiscal Year
	2022	2023	2024	2025	2026
Beginning Balance (Line 7.010) Plus Renewal/New Levies Modeled	24,748,611	25,690,098	25,796,251	23,060,673	18,032,107
+ Revenue	61,374,904	62,721,987	58,542,826	55,195,848	56,458,903
+ Proposed Renew/Replacement Levies	-	-	4,693,311	9,386,609	9,386,593
+ Proposed New Levies	-	-	-	-	-
- Expenditures	(60,433,417)	(62,615,834)	(65,971,716)	(69,611,024)	(72,873,485
= Revenue Surplus or Deficit	941,487	106,153	(2,735,578)	(5,028,566)	(7,027,989
Line 7.020 Ending Balance with renewal/new levies	25,690,098	25,796,251	23,060,673	18,032,107	11,004,118

 Analysis Without Renewal Levies Included:

 Revenue Surplus or Deficit w/o Levies
 941,487
 106,153
 (7,428,889)
 (14,415,175)
 (16,414,582)

 Ending Balance w/o Levies
 25,690,098
 25,796,251
 18,367,362
 3,952,187
 (12,462,395)

COMPARISON OF CASH BALANCES

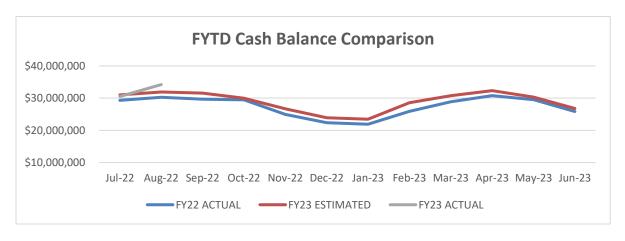
August 31, 2022

Actual Cash Balance		\$34,208,195
Estimated Cash Balance		\$31,917,959
Variance From Estimate	OVER	\$2,290,235
Percent Variance From Estimate	OVER	7.18%
Previous Year Cash Balance		\$30,247,890

Current Encumbrances	\$4,710,322
Current Unencumbered Cash Balance	\$29,497,872
Current Days of Operating Cash (based on Unencumbered Cash Balance)	178.16
Estimated Fiscal Year End Days of Operating Cash	161.71
Minimum General Fund Cash Balance Threshold per Fiscal Policy	36.50
Future Goal for General Fund Cash Balance per Fiscal Policy	120.00

DESCRIPTION: General Fund cash balance as projected on 5-year financial forecast. Actual cash balance to determine number of days of operating cash.

COMMENTS: Cash balance is currently higher than the projected estimate. This is primarily related to the advances of property tax.



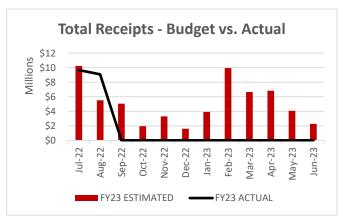
COMPARISON OF TOTAL RECEIPTS

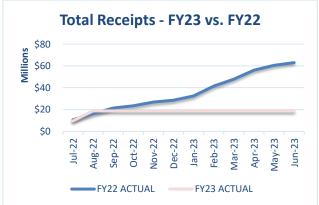
August 31, 2022

		Monthly		Fiscal Year 2023 Year-to-Date
Actual Receipts		\$9,085,344		\$18,757,292
Estimated Receipts		\$5,512,174		\$15,744,148
Variance From Estimate	OVER	\$3,573,169	OVER	\$3,013,144
Variance From Estimate	OVER	64.82%	OVER	19.14%
Actual Prior Year		\$5,542,779		\$16,236,715
Total Fiscal Year 2023 Estin	nate			\$61,374,904
Percent Of Total Estimate R	eceived			30.56%
Percent Of Budget Year Co	mpleted	2	month(s)	16.67%

DESCRIPTION: This category consists of all General Fund revenues contained within this report.

Total receipts FYTD are more than the forecast. This is a combination of multiple factors, but primarily includes property tax revenue.





COMPARISON OF LOCAL TAXES

August 31, 2022

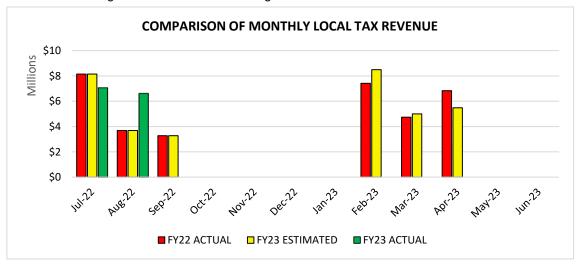
		Monthly		Fiscal Year 2023 Year-to-Date
Actual Tax Receipts		\$6,612,879		\$13,672,879
Estimated Tax Receipts		\$3,690,000		\$11,840,000
Variance From Estimate	OVER	\$2,922,879	OVER	\$1,832,879
Variance From Estimate	OVER	79.21%	OVER	15.48%
Actual Prior Year		\$3,690,000		\$11,840,000
Total Fiscal Year 2023 Estin	nate			\$34,102,603
Percent Of Total Estimate R	eceived			40.09%
Percent Of Budget Year Cor	mpleted	2 m	onth(s)	16.67%

DESCRIPTION:

This category consists of real and personal property taxes. Real property taxes are received in September and April with advances being available the two months prior to settlement. Personal Property taxes are received in October and June.

COMMENTS:

Total receipts FYTD are more than the forecast. We typically receive advance payment of property taxes and then two regular payments during the year, so this revenue projection often trends higher and lower than "average."



COMPARISON OF STATE ROLLBACK

August 31, 2022

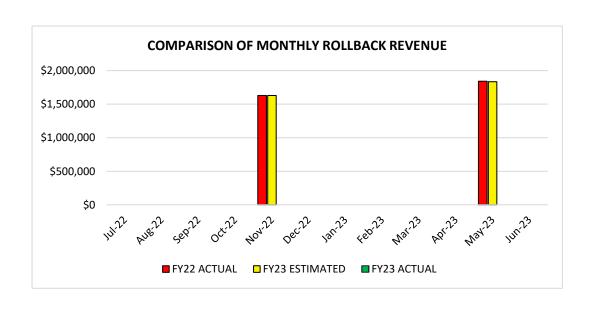
		Monthly			Fiscal Year 2023 Year-to-Date
Actual State Receipts			\$0		\$0
Estimated State Receipts		•	\$0		\$0
Variance From Estimate	OVER		\$0	OVER	\$0
Variance From Estimate	OVER	#DIV/0!		OVER	#DIV/0!
Actual Prior Year			\$0		\$0
Total Fiscal Year 2023 Estimate					\$3,463,778
Percent Of Total Estimate Received					0.00%
Percent Of Budget Year Completed			2	month(s)	16.67%

DESCRIPTION: This category consists of homestead/rollback and \$10,000 exemptions received once

for the \$10,000 exemption.

COMMENTS: Rollback is paid by the State of Ohio around November and May. We will not see

revenue until then.



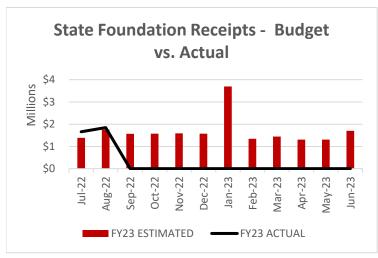
COMPARISON OF STATE FOUNDATION

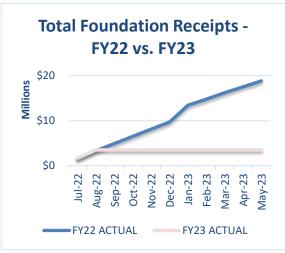
August 31, 2022

		Monthly		Fiscal Year 2023 Year-to-Date
Actual State Receipts		\$1,845,283		\$3,504,938
Estimated State Receipts		\$1,749,046		\$3,136,003
Variance From Estimate	OVER	\$96,236	OVER	\$368,935
Variance From Estimate	OVER	5.50%	OVER	11.76%
Actual Prior Year		\$1,752,757		\$3,340,725
Actual Filor Teal		ψ1,732,737		ψ3,340,723
Total Fiscal Year 2023 Estimate	е			\$20,214,412
Percent Of Total Estimate Rece	eived			17.34%
Percent Of Budget Year Compl	eted	2 r	month(s)	16.67%

DESCRIPTION: This category consists of unrestricted and restricted state aid.

COMMENTS: State Foundation receipts are trending higher than anticipated. We will monitor over the next couple of months to determine if we need to update the five-year forecast.





COMPARISON OF INTEREST EARNINGS

August 31, 2022

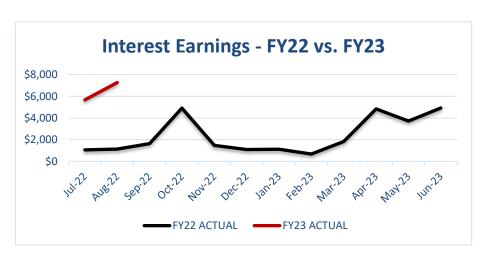
		Monthly		Fiscal Year 2023 Year-to-Date
Actual Interest Receipts		\$7,266		\$12,937
Estimated Interest Receipts		\$1,275		\$2,471
Variance From Estimate	OVER	\$5,991	OVER	\$10,467
Variance From Estimate	OVER	469.85%	OVER	423.63%
Actual Prior Year		¢4.424		¢2.404
Actual Phol Teal		\$1,131		\$2,191
Total Fiscal Year 2023 Estimate				\$32,070
Percent Of Total Estimate Receive	d			40.34%
Percent Of Budget Year Completed	d	2	month(s)	16.67%

DESCRIPTION: This category consists of investment income. Currently, all interest is posted in the

current month of receiving it.

COMMENTS:

Trending significantly more than anticipated. This will continue to be a volatile line item due to the current economic environment as well as when our various instruments mature. This is small portion of the district's General Fund income; however, we need to continue to monitor as the interest rate environment is slowly improving.



COMPARISON OF OTHER REVENUES

August 31, 2022

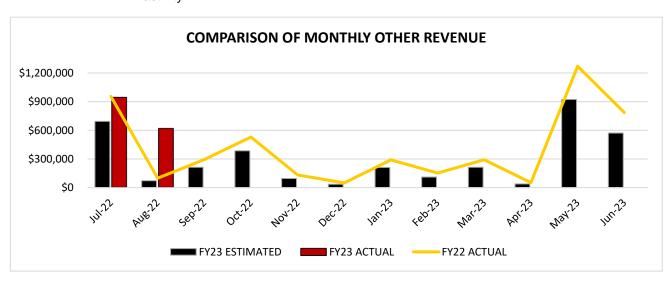
		Monthly		Fiscal Year 2023 Year-to-Date
Actual Other Receipts		\$619,916		\$1,566,538
Estimated Other Receipts		\$71,853		\$765,674
Variance From Estimate	OVER	\$548,063	OVER	\$800,864
Variance From Estimate	OVER	762.76%	OVER	104.60%
Actual Deign Volum		#00.004		#4.050.700
Actual Prior Year		\$98,891		\$1,053,799
Total Fiscal Year 2023 Estimate				\$3,562,041
Percent Of Total Estimate Receive	ed			43.98%
Percent Of Budget Year Complete	ed	2	month(s)	16.67%

DESCRIPTION: This category consists of advances-in, transfers-in, notes received, other state sources,

tuition, rent, sale of assets, and other miscellaneous revenues.

COMMENTS: Total receipts are trending higher than anticipated, specifically in relation to advances. We will need to update our five-year forecast to better reflect our anticipated advance

activity.



COMPARISON OF TOTAL EXPENDITURES

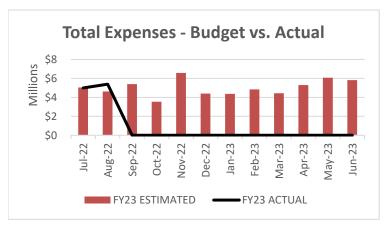
August 31, 2022

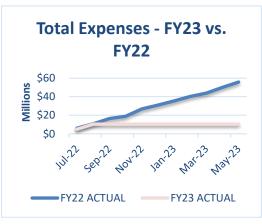
		Monthly		Fiscal Year 2023 Year-to-Date
Actual Expenditures		\$5,392,985		\$10,381,743
Estimated Expenditures		\$4,619,896		\$9,658,835
Variance From Estimate	OVER	\$773,089	OVER	\$722,908
Variance From Estimate	OVER	16.73%	OVER	7.48%
A		01001011		* 4.0 = 0 = 4.00
Actual Prior Year		\$4,631,241		\$10,737,436
Total Fiscal Year 2023 Estim	ate			\$60,433,414
Percent Of Total Estimate Sp	pent			17.18%
Percent Of Budget Year Com	npleted	2 r	month(s)	16.67%

DESCRIPTION: This category consists of all expenditures contained within this report.

COMMENTS: FYTD expenditures are trending higher than the forecast. This is primarily related to Fringe Benefits.

Tringe Berients.





COMPARISON OF WAGE EXPENDITURES

August 31, 2022

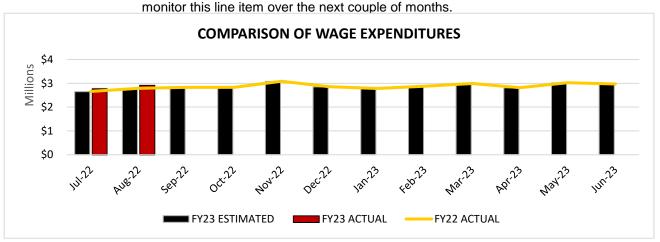
		Monthly		Fiscal Year 2023 Year-to-Date
Actual Wage Expenditures		\$2,899,992		\$5,664,531
Estimated Wage Expenditures		\$2,782,090		\$5,433,280
Variance From Estimate	OVER	\$117,902	OVER	\$231,251
Variance From Estimate	OVER	4.24%	OVER	4.26%
Actual Prior Year		\$2,789,972		\$5,448,674
Total Fiscal Year 2023 Estimate				\$34,397,266
Percent Of Total Estimate Spent				16.47%
Percent Of Budget Year Comple	ted	2 r	month(s)	16.67%
Percent of Wage Expenditures to			30.20%	
Percent of Wage Expenditures to	Total Expendi	itures		54.56%
Total Percent of Wages & Fringe	s to Expenditu	res		84.63%

DESCRIPTION:

This category consists of regular wages, substitute wages, and supplementals, etc.

COMMENTS:

FYTD expenditures are trending slightly higher than the forecast. We will continue to monitor this line item over the next couple of months.



COMPARISON OF FRINGE BENEFIT EXPENDITURES

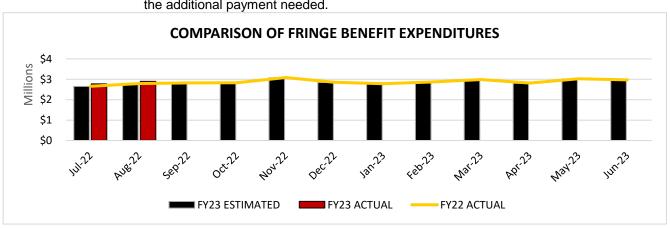
August 31, 2022

		Monthly		Fiscal Year 2023 Year-to-Date
Actual Fringe Benefit Expendit	ures	\$1,228,339		\$3,121,145
Estimated Fringe Benefit Expe	nditures	\$1,209,388		\$2,418,776
Variance From Estimate	OVER	\$18,951	OVER	\$702,369
Variance From Estimate	OVER	1.57%	OVER	29.04%
Actual Prior Year		\$1,121,838		\$2,995,107
Total Fiscal Year 2023 Estimat	te			\$14,512,655
Percent Of Total Estimate Spe	nt			21.51%
Percent Of Budget Year Completed		2 r	month(s)	16.67%
Percent of Fringe Benefits to R Total Percent of Wages & Frin				16.64% 46.84%
Percent of Fringe Benefits to T	otal Expenditures			30.06%
Total Percent of Wages & Frin	ges to Expenditure	es		84.63%

DESCRIPTION: This category consists of employee insurance programs, retirement, Medicare, etc.

COMMENTS:

FYTD expenditures are trending more than the forecast. This is primarily related to a late payment from the last fiscal year. We may need to adjust the forecast to account for the additional payment needed.

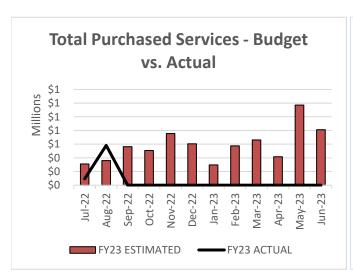


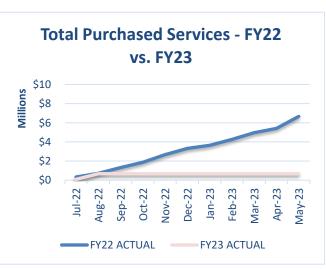
COMPARISON OF PURCHASED SERVICE EXPENDITURES August 31, 2022

		Monthly		Fiscal Year 2023 Year-to-Date
Actual Service Expenditures		\$581,788		\$673,603
Estimated Service Expenditures		\$360,376		\$669,770
Variance From Estimate	OVER	\$221,412	OVER	\$3,833
Variance From Estimate	OVER	61.44%	OVER	0.57%
Actual Prior Year		\$386,074		\$717,531
				*-
Total Fiscal Year 2023 Estimate				\$7,033,659
Percent Of Total Estimate Spent				9.58%
Percent Of Budget Year Completed		2	month(s)	16.67%

DESCRIPTION: This category consists of contract services, utilities, lease purchase costs, repairs, etc.

COMMENTS: FYTD expenditures are trending in line with the forecast.





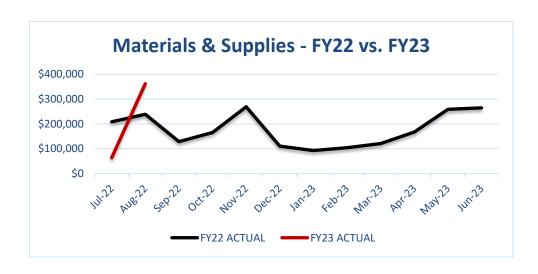
COMPARISON OF SUPPLIES & MATERIAL EXPENDITURES August 31, 2022

		Monthly		Fiscal Year 2023 Year-to-Date
Actual Material Expenditures		\$361,539		\$424,914
Estimated Material Expenditures		\$204,423		\$383,223
Variance From Estimate	OVER	\$157,116	OVER	\$41,691
Variance From Estimate	OVER	76.86%	OVER	10.88%
				2000
Actual Prior Year		\$238,380		\$446,880
Total Fiscal Year 2023 Estimate				\$1,823,337
Percent Of Total Estimate Spent				23.30%
Percent Of Budget Year Completed		2	month(s)	16.67%

DESCRIPTION: This category consists of office supplies and instructional supplies.

COMMENTS:

FYTD expenditures are trending higher than the forecast. This has been somewhat of a volatile expense, dependent upon the particular time of year (which dictates the need for supplies). We will continue to monitor this area of expenditures.

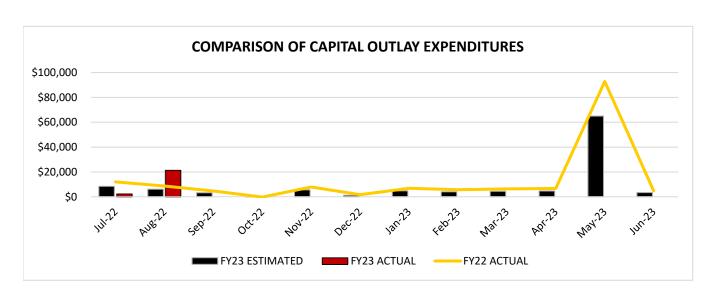


COMPARISON OF EQUIPMENT & CAPITAL EXPENDITURES August 31, 2022

		Monthly		Fiscal Year 2023 Year-to-Date
Actual Equipment Expenditures		\$21,387		\$23,906
Estimated Equipment Expenditures		\$6,034		\$14,387
Variance From Estimate	OVER	\$15,353	OVER	\$9,519
Variance From Estimate	OVER	254.42%	OVER	66.17%
Astual Drive Vers		Ф0 000		#20.500
Actual Prior Year		\$8,633		\$20,582
Total Fiscal Year 2023 Estimate				\$110,314
Percent Of Total Estimate Spent				21.67%
Percent Of Budget Year Completed		2	month(s)	16.67%

DESCRIPTION: This category consists of new and replacement equipment, and capital outlay.

COMMENTS: Capital expenditures typically occur in specific months, based on need. We will continue to monitor this category and adjust the forecast as appropriate.



COMPARISON OF ALL OTHER EXPENDITURES

August 31, 2022

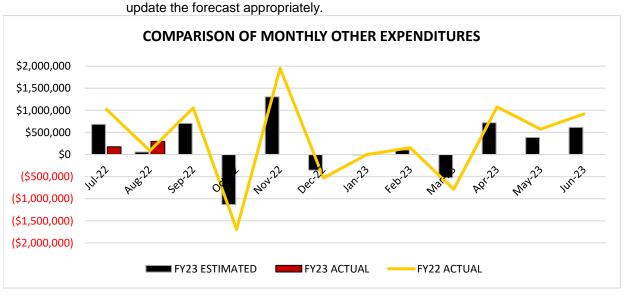
		Monthly		Fiscal Year 2023 Year-to-Date
Actual Other Expenditures		\$299,939		\$473,644
Estimated Other Expenditures		\$57,585		\$739,399
Variance From Estimate	OVER	\$242,354	UNDER	(\$265,755)
Variance From Estimate	OVER	420.86%	UNDER	-35.94%
Actual Prior Year		\$86,344		\$1,108,662
Total Fiscal Year 2023 Estimat	e			\$2,556,183
Percent Of Total Estimate Spen	nt			18.53%
Percent Of Budget Year Comp	leted	2 :	month(s)	16.67%

DESCRIPTION: This category consists of advances, transfers, contingencies, auditor/treasurer fees,

county board deductions, etc.

COMMENTS: FYTD expenditures are less than anticipated, primarily due to advances. We

changed how we do some of the advances for our grant funds, so we will need to



SECTION II

Fiscal Policy



LEBANON CITY SCHOOL DISTRICT

Fiscal Policy



1. Structurally Balanced Budget

The annual Operating Budget will be structurally balanced throughout the budget process. Recurring revenues will equal or exceed recurring expenditures in both the proposed and adopted Operating Budgets. If a structural imbalance occurs, a plan will be developed by the Superintendent and Treasurer to bring the budget back into structural balance.

2. Report on How the Budget Is Balanced

The District Superintendent and Treasurer shall report to the Board on how the budget is balanced with a concise narrative, and if the budget is not in balance, the Superintendent and Treasurer will clearly delineate why and present a plan of options for corrective action within 90 days of the initial report.

3. General Fund Balance

The District shall maintain a General Fund Balance as follows:

- An unencumbered operating reserve equivalent to 10% (36.5 days of operating cash) or more of the General Fund's annual expenditure budget at fiscal year-end.
- The District will also only expend up to 100% of the District's annual available resources minus the prior year's reserve without board approval until an unencumbered operating reserve of 20% is met.

4. Use of One-Time Resources

Once the General Fund budget is brought into structural balance, one-time resources such as proceeds from asset sales, debt refinancing, one-time grants, revenue windfalls, budget savings, and similar non-recurring revenues shall not be used for current or new operating expenses. Appropriate uses of one-time resources include establishing and rebuilding emergency and operating reserves, early retirement of debt, capital expenditures and other non-recurring expenditures.

5. Accounting and Financial Reporting

The District will conform to generally accepted accounting principles as promulgated by Government Account Standards Board (GASB) and the Government Finance Officers Association (GFOA). Reporting will include the following:

- Interim Financial Reports: The Treasurer will prepare monthly financial reports for the Board of Education that analyze and evaluate the District's financial performance based upon the District's spending plan which is a month by month breakdown of anticipated revenues and expenditures for the entire fiscal year.
- Red Flag Exceptions: The Treasurer shall advise the Board of Education of significant negative or positive financial information as soon as he or she becomes aware of it and assesses the impact of the financial information on the District's financial situation.

6. Grants

District Staff will identify, apply for and effectively administer federal, state, local and other grants, which address the District's priorities and policy objectives and provide a positive cost benefit to the District, as determined by the Superintendent or his/her designee.

7. Financial Planning

The District shall develop a long-range financial plan that forecasts General Fund expenditures and revenues, which will include three years of history and five years of projections. The long-range financial plan will be updated and filed with the State of Ohio before every May 31st and October 31st. As part of the budget process, the Treasurer will advise the Board of potential long-range positive and negative trends along with an executive summary of those trends. The long-range financial plan should include an analysis of such factors as:

- State Revenue and Expenditure Impacts
- Legislative Issues Passed and Pending
- Real Estate Development Commercial and Residential
- Demographic Changes Effecting Student Population
- And Other Indicators Affecting Funding and Expenditures

8. General Obligation Debt Limits

In keeping with the policy of fiscal responsibility, the District will stay within the General Assemblies debt limitations of nine percent of its tax valuation, except where allowed by law.

9. Policy Annual Review

Each fiscal year, the District's Community Audit Advisory Committee (CAAC) will review/revise this policy and make recommendations to the Board of Education for adoption.

SECTION III

Cash Summary Report (all funds)
Disbursement Summary Report
Lebanon CSD Bank Reconciliation Report
Lebanon CSD Payroll Reconciliation Report
Lebanon CSD Investment Report
Lebanon CSD Interest Earnings Report



LEBANON CITY SCHOOL DISTRICT

Cash Summary Report

Full Account Code	Description	Initial Cash	MTD Received	FYTD Received	MTD Expended	FYTD Expended	Fund Balance	Encumbrance	Unencumbered Balance
001-0000	General Fund	\$ 25,832,645.97	\$ 9,085,343.74	\$ 18,757,291.71	\$ 5,139,510.84	\$ 10,128,269.26	\$ 34,461,668.42	\$ 4,697,422.26	\$ 29,764,246.16
002-0000	Bond Retirement Fund	9,388,173.38	255.93	442.09	0.00	0.00	9,388,615.47	2,887,857.41	6,500,758.06
003-9008	Lebanon Athletic Facilities Improvements	44,789.14	9.07	17.02	0.00	0.00	44,806.16	0.00	44,806.16
003-9099	Capital Projects Fund	1,503,456.70	30,266.78	30,992.96	225,571.70	248,773.52	1,285,676.14	513,378.08	772,298.06
004-9000	Building Fund	44,877.36	9.09	17.05	0.00	0.00	44,894.41	0.00	44,894.41
004-9001	Energy Conservation Fund	9,994.32	0.00	0.00	0.00	0.00	9,994.32	0.00	9,994.32
004-9002	2013 Building Fund LFI	(91,645.23)	0.00	0.00	0.00	0.00	(91,645.23)	34,572.17	(126, 217.40)
004-9003	Building Fund/LFI Interest	53,289.74	0.00	0.00	0.00	0.00	53,289.74	99,443.76	(46,154.02)
006-0000	Cafeteria Fund	751,312.24	79,243.15	79,657.06	148,857.44	228,891.86	602,077.44	223,397.44	378,680.00
007-9002	Coca-Cola Scholarship Fund	6.75	0.00	0.00	0.00	0.00	6.75	0.00	6.75
007-9003	Lebanon CSD Administration Scholarship Fund	1,061.52	1.58	2.73	0.00	0.00	1,064.25	0.00	1,064.25
007-9006	Dennis Barr Jeffery Memorial Scholarship Fund	453.10	0.67	1.16	0.00	0.00	454.26	0.00	454.26
007-9007	Audrey Aileen Kite Scholarship Fund	138,038.15	276.94	478.39	0.00	0.00	138,516.54	0.00	138,516.54
007-9009	Jarod Bennett Memorial Fund	508.90	0.76	1.31	0.00	0.00	510.21	0.00	510.21
007-9013	Donald L. Palmer Scholarship Fund	7,914.97	11.77	20.33	0.00	0.00	7,935.30	0.00	7,935.30
007-9014	Jerry Michael Scholarship	0.65	0.00	0.00	0.00	0.00	0.65	0.00	0.65
007-9015	Al Russell Memorial Scholarship Trust Fund	12.91	0.00	0.00	0.00	0.00	12.91	0.00	12.91
007-9017	Diversity and Achievement Scholarship	114.95	0.17	0.29	0.00	0.00	115.24	0.00	115.24
007-9018	Carolyn Lambert Scholarship	2.70	0.00	0.00	0.00	0.00	2.70	0.00	
007-9019	Gloria Taylor Memorial Scholarship	10,823.11	16.09	27.80	0.00	0.00	10,850.91	0.00	
007-9100	Molly McCool Memorial Scholarship Fund	202.67	0.30	0.52	0.00	0.00	203.19	0.00	203.19
007-9101	Rosalee Satchell/Domino's Pizza Scholar. Fund	7,835.66	16.15	27.89	0.00	0.00	7,863.55	0.00	
000-800	Louisa Jurey Wright Scholarship Fund	15,063.64	33.01	54.06	0.00	0.00	15,117.70	0.00	15,117.70
008-9001	Michael Rourke Scholarship Fund	3,346.53	9.15	15.82	0.00	0.00	3,362.35	0.00	3,362.35
008-9002	Friends of Academics Scholarship Fund	100,030.97	20.27	38.02	0.00	0.00	100,068.99	0.00	100,068.99
008-9004	Ron LeFeber Memorial Scholarship Fund	7,049.55	19.28	33.30	0.00	0.00	7,082.85	0.00	7,082.85
009-9004	LJHS USS Fund	3,404.26	17,622.77	17,693.27	7,316.55	9,336.77	11,760.76	6,049.25	5,711.51
009-9005	LHS USS Fund	145,620.66	96,752.29	97,826.79	77,229.59	86,447.24	157,000.21	58,400.11	98,600.10
009-9006	Bowman USS Fund	0.00	24,351.72	24,959.54	36,112.35	36,720.17	(11,760.63)	5,429.29	(17,189.92)
009-9007	Berry USS Fund	3,752.05	14,531.25	14,553.25	13,556.10	13,556.10	4,749.20	10,417.03	(5,667.83)
009-9008	Donovan USS Fund	22,449.47	14,657.50	14,739.50	18,178.79	18,178.79	19,010.18	995.64	18,014.54
009-9009	Art USS Fund	0.00	11,124.50	17,872.07	7,448.87	14,196.44	3,675.63	540.70	3,134.93
009-9010	Math Grades 6-8 USS	0.00	10,837.13	127,078.59	116,178.46	232,419.92	(105,341.33)	0.00	(105,341.33)

1 of 6

LEBANON CITY SCHOOL DISTRICT Cash Summary Report

Full Account Code	Description	Initial Cash	MTD Received	FYTD Received	MTD Expended	FYTD Expended	Fund Balance	Encumbrance	Unencumbered Balance
009-9011	Virtual Learning Supplies	\$ 6,643.10	\$ 0.00	\$ 0.00	\$ 0.00	\$ 0.00	\$ 6,643.10	\$ 0.00	\$ 6,643.10
010-9000	Classroom Facilities Project State Share	(39,051.54)	0.00	0.00	3,121.00	3,121.00	(42,172.54)	341,886.33	(384,058.87)
010-9001	Classroom Facilities Project Local Share	152,784.33	0.00	0.00	534.22	534.22	152,250.11	190,946.78	(38,696.67)
010-9900	Classroom Facilities State Share/Interest	332,522.22	0.00	0.00	0.00	0.00	332,522.22	0.00	332,522.22
010-9901	Classroom Facilities Local Share/Interest	703,283.05	6,221.28	14,752.01	0.00	0.00	718,035.06	0.00	718,035.06
018-9000	LJHS Neediest Kids of All	894.53	0.00	0.00	0.00	0.00	894.53	0.00	894.53
018-9001	Bowman Needist Kids of All	10.85	1,500.00	1,500.00	0.00	0.00	1,510.85	0.00	1,510.85
018-9002	LJHS Bookstore	6,303.28	0.00	0.00	0.00	0.00	6,303.28	560.00	5,743.28
018-9003	Donovan Neediest Kids of All	781.05	2,000.00	2,000.00	0.00	0.00	2,781.05	0.00	2,781.05
018-9005	Berry Neediest Kids of All	170.93	0.00	0.00	0.00	0.00	170.93	0.00	170.93
018-9007	LJHS Teachers' Lounge	953.93	0.00	0.00	0.00	0.00	953.93	300.00	653.93
018-9008	Art To Remember	7.07	0.00	0.00	0.00	0.00	7.07	0.00	7.07
018-9010	Transportation Dept's Lounge	392.35	0.00	0.00	0.00	0.00	392.35	0.00	392.35
018-9011	Donovan Media Center	11,246.68	0.00	0.00	0.00	0.00	11,246.68	0.00	11,246.68
018-9013	Bowman Media Center	11,356.93	0.00	0.00	821.79	821.79	10,535.14	1,162.08	9,373.06
018-9015	LJHS Building Fund	20,592.65	0.00	0.00	79.82	79.82	20,512.83	574.23	19,938.60
018-9016	Camp Joy (Berry)	9,073.75	0.00	0.00	0.00	0.00	9,073.75	0.00	9,073.75
018-9017	PUBLIC SCHOOL SUPPORT	0.00	0.00	0.00	0.00	0.00	0.00	7.46	(7.46)
018-9019	Donovan Building Fund	11,294.84	0.00	0.00	7,478.59	7,478.59	3,816.25	7,611.00	(3,794.75)
018-9021	Bowman Building Fund	28,815.58	0.00	0.00	6,943.05	6,943.05	21,872.53	2,836.40	19,036.13
018-9023	Berry Building Fund	22,670.02	750.00	750.00	1,714.00	1,714.00	21,706.02	856.54	20,849.48
018-9024	LHS Building Fund	16,976.84	1,226.00	1,489.28	1,747.13	1,747.13	16,718.99	5,690.59	11,028.40
018-9025	LHS Bridges	0.00	0.00	74.08	0.00	74.08	0.00	0.00	0.00
018-9027	LJHS Media Center	3,006.83	0.00	0.00	0.00	0.00	3,006.83	0.00	3,006.83
018-9028	Berry Media Center	3,072.52	0.00	0.00	0.00	0.00	3,072.52	0.00	3,072.52
019-9002	Making Middle Schools Work Grant	315.00	0.00	0.00	0.00	0.00	315.00	0.00	315.00
019-9003	Greater Cincy Foundation Grant Learning Links	61.00	0.00	0.00	0.00	0.00	61.00	0.00	61.00
019-9005	Greater Cincy Foundation Grant Learning Links	12.18	0.00	0.00	0.00	0.00	12.18	0.00	12.18
019-9006	Warren County Board of Dev Disabilites Grant	4,739.92	0.00	0.00	89.98	89.98	4,649.94	0.00	4,649.94
019-9008	Donovan Economics Program Fund	107.24	0.00	0.00	0.00	0.00	107.24	0.00	107.24
019-9010	Action for Healthy Kids (Frank)	2.33	0.00	0.00	0.00	0.00	2.33	0.00	2.33
019-9011	LEARNING LINKS GRANT- Sensory Breaks Bow -John	3.52	0.00	0.00	0.00	0.00	3.52	0.00	3.52
019-9013	Marth Holden Jennings Grant - McAndrews	4,811.25	0.00	0.00	0.00	0.00	4,811.25	0.00	4,811.25
019-9014	Morning Movers Grant	73.33	0.00	0.00	0.00	0.00	73.33	0.00	73.33

LEBANON CITY SCHOOL DISTRICT Cash Summary Report

Full Account Code	Description	Initial Cash	MTD Received	FYTD Received	MTD Expended	FYTD Expended	Fund Balance	Encumbrance	Unencumbered Balance
019-9016	FUSE Grant - Donovan	\$ 2.87	\$ 0.00	\$ 0.00	\$ 0.00	\$ 0.00	\$ 2.87	\$ 0.00	\$ 2.87
019-9019	Virginia Hamilton Grant	6.06	0.00	0.00	0.00	0.00	6.06	0.00	6.06
019-9020	LEARNING LINKS GRANT - SENSORY BREAKS LHS	12.21	0.00	0.00	0.00	0.00	12.21	0.00	12.21
019-9021	Learning Links Grant-RTI Lending Closet Mashe	3.21	0.00	0.00	0.00	0.00	3.21	0.00	3.21
019-9022	Hope Squad, Suicide Prevention Grant	283.39	0.00	0.00	0.00	0.00	283.39	0.00	283.39
019-9024	Library and Svcs Tech Cares Act Mini Grant	0.40	0.00	0.00	0.00	0.00	0.40	0.00	0.40
019-9025	CARE Project Grant	0.00	0.00	3,232.87	3,232.87	6,465.74	(3,232.87)	0.00	(3,232.87)
019-9026	Port Authority Career Tech Grant	2,117.58	0.00	0.00	0.00	0.00	2,117.58	0.00	2,117.58
019-9027	High Schools That Work Mini Grant - LJHS	625.03	0.00	0.00	0.00	0.00	625.03	0.00	625.03
019-9028	Learning Links Grant - Career Tech	72.59	1,250.00	1,250.00	0.00	0.00	1,322.59	0.00	1,322.59
022-9000	Volleyball Tournament Fund	0.00	0.00	232.95	232.95	465.90	(232.95)	0.00	(232.95)
022-9001	Boys Soccer Tournament Fund	36.36	0.00	0.00	0.00	0.00	36.36	0.00	36.36
022-9002	Girls Soccer Tournament Fund	0.00	0.00	248.24	248.24	496.48	(248.24)	0.00	(248.24)
022-9004	Wrestling Tournament Fund	832.64	0.00	0.00	0.00	0.00	832.64	200.00	632.64
022-9005	Baseball Tournament Fund	210.00	0.00	158.46	158.46	526.92	(158.46)	0.00	(158.46)
022-9006	Softball Tournament Fund	420.00	0.00	1,126.81	1,126.81	2,673.62	(1,126.81)	0.00	(1,126.81)
022-9009	Track Tournament Fund	0.00	0.00	3,359.79	3,359.79	6,719.58	(3,359.79)	0.00	(3,359.79)
034-0000	Classroom Facilities Maintenance .5 Mill	937,771.08	180.65	340.85	11,051.62	46,116.32	891,995.61	575,413.16	316,582.45
200-9000	Junior Council on World Affairs	1,339.06	0.00	0.00	0.00	0.00	1,339.06	0.00	1,339.06
200-9001	LHS Art Club	164.94	0.00	0.00	0.00	0.00	164.94	0.00	164.94
200-9002	LHS Class of 2014	6,070.27	0.00	0.00	0.00	0.00	6,070.27	0.00	6,070.27
200-9003	LHS Drama Club	9,506.55	0.00	0.00	0.00	0.00	9,506.55	0.00	9,506.55
200-9004	LHS French Club	362.22	0.00	0.00	0.00	0.00	362.22	0.00	362.22
200-9005	LHS Spanish Club Fund	748.08	0.00	0.00	0.00	0.00	748.08	0.00	748.08
200-9006	LHS FCCLA	3,262.99	0.00	0.00	0.00	0.00	3,262.99	0.00	3,262.99
200-9007	FBLA Fund	1,923.11	0.00	0.00	0.00	0.00	1,923.11	0.00	1,923.11
200-9008	LHS National Honor Society	4,222.72	0.00	0.00	0.00	0.00	4,222.72	385.00	3,837.72
200-9009	LHS Musical	0.00	0.00	1,141.00	1,141.00	2,282.00	(1,141.00)	0.00	(1,141.00)
200-9010	LHS War-Zone Spirit Club	121.64	0.00	0.00	0.00	0.00	121.64	0.00	121.64
200-9011	LHS Recording Club	1,180.67	0.00	0.00	0.00	0.00	1,180.67	0.00	1,180.67
200-9012	AFJROTC	12,852.05	937.50	937.50	(489.92)	(489.92)	14,279.47	1,587.80	12,691.67
200-9013	LJHS Student Council	8,307.85	0.00	0.00	0.00	0.00	8,307.85	444.00	7,863.85
200-9014	LHS Class of 2019	1,407.81	0.00	0.00	0.00	0.00	1,407.81	0.00	1,407.81
200-9015	Orchestra	0.00	0.00	3,856.91	3,856.91	7,713.82	(3,856.91)	0.00	(3,856.91)
200-9016	LHS Student Council Fund	15,705.60	0.00	0.00	10,505.90	10,687.74	5,017.86	1,452.95	3,564.91
200-9017	LJHS Warrior Pride Yearbook	14,989.63	0.00	0.00	0.00	0.00	14,989.63	0.00	14,989.63
200-9018	Lebanon Robotics	2,004.53	0.00	0.00	0.00	0.00	2,004.53	0.00	2,004.53
				3 of 6					

3 of 6

LEBANON CITY SCHOOL DISTRICT Cash Summary Report

Full Account Code	Description	Initial Cash	MTD Received	FYTD Received	MTD Expended	FYTD Expended	Fund Balance	Encumbrance	Unencumbered Balance
200-9019	LHS Class of 2016	\$ 7,525.10	\$ 0.00	\$ 0.00	\$ 0.00	\$ 0.00	\$ 7,525.10	\$ 0.00	\$ 7,525.10
200-9020	LHS Class of 2015	3,111.97	0.00	0.00	0.00	0.00	3,111.97	0.00	3,111.97
200-9021	LHS CLASS OF 2017	3,581.43	0.00	0.00	0.00	0.00	3,581.43	0.00	3,581.43
200-9025	Key Club	1,502.77	0.00	0.00	0.00	0.00	1,502.77	0.00	1,502.77
200-9026	LHS Class of 2008 Fund	1,044.09	0.00	0.00	0.00	0.00	1,044.09	0.00	1,044.09
200-9027	LHS Outdoor Adventure Club	1,900.62	0.00	0.00	0.00	0.00	1,900.62	0.00	1,900.62
200-9028	LHS Class of 2010	615.12	0.00	0.00	0.00	0.00	615.12	0.00	615.12
200-9029	LHS Yearbook	27,647.79	0.00	0.00	5,633.80	5,633.80	22,013.99	147.50	21,866.49
200-9030	LJHS Newspaper	1,834.49	0.00	0.00	0.00	0.00	1,834.49	0.00	1,834.49
200-9031	LHS CLASS OF 2020	295.08	0.00	0.00	0.00	0.00	295.08	0.00	295.08
200-9032	LHS Ecology Club	393.22	0.00	0.00	0.00	0.00	393.22	0.00	393.22
200-9033	LHS Science Olympiad Fund	0.00	0.00	123.46	123.46	246.92	(123.46)	0.00	(123.46)
200-9034	LHS Class of 2018	2,401.71	0.00	0.00	0.00	0.00	2,401.71	0.00	2,401.71
200-9035	LJHS Drama Club	28,648.29	0.00	0.00	0.00	0.00	28,648.29	0.00	28,648.29
200-9037	LJHS Renaissance Academic Success	0.00	0.00	86.75	86.75	173.50	(86.75)	300.00	(386.75)
200-9038	LHS Intramurals	210.27	0.00	0.00	0.00	0.00	210.27	0.00	210.27
200-9040	Daylight Prom	1,156.77	0.00	0.00	0.00	0.00	1,156.77	0.00	1,156.77
200-9041	LHS CLASS OF 2012	145.90	0.00	0.00	0.00	0.00	145.90	0.00	145.90
200-9043	LHS CLASS OF 2013	879.46	0.00	0.00	0.00	0.00	879.46	0.00	879.46
200-9044	Donovan Student Council	363.63	0.00	0.00	0.00	0.00	363.63	0.00	363.63
200-9045	LJHS Science Club	709.22	0.00	0.00	0.00	0.00	709.22	0.00	709.22
200-9046	LHS Gender Sexuality Alliance (GSA)	887.10	0.00	0.00	0.00	0.00	887.10	0.00	887.10
200-9047	LJHS Builders' Club	22.50	0.00	0.00	0.00	0.00	22.50	0.00	22.50
200-9048	LHS Class of 2022	8,531.94	0.00	0.00	0.00	0.00	8,531.94	0.00	8,531.94
200-9050	LJHS Pop Culture Club	247.86	0.00	0.00	0.00	0.00	247.86	0.00	247.86
200-9051	LHS Beverage Cart	472.81	0.00	0.00	0.00	0.00	472.81	0.00	472.81
200-9052	LHS Class of 2023	3,293.78	0.00	0.00	0.00	0.00	3,293.78	0.00	3,293.78
200-9054	LHS Hope Squad	1,694.54	0.00	0.00	0.00	0.00	1,694.54	0.00	1,694.54
200-9055	LJHS WarZone	912.69	0.00	0.00	0.00	0.00	912.69	0.00	912.69
200-9056	LHS Class of 2024	1,048.67	1,250.00	1,250.00	0.00	0.00	2,298.67	100.00	2,198.67
200-9057	LHS Class of 2025	1,808.56	0.00	0.00	214.36	214.36	1,594.20	300.00	1,294.20
200-9058	Berry Student Council	1,177.00	0.00	0.00	0.00	0.00	1,177.00	0.00	1,177.00
300-9401	LHS Winter Guard	0.00	75.00	3,568.65	3,493.65	6,987.30	(3,418.65)	0.00	(3,418.65)
300-9402	LJHS Winter Guard	0.00	0.00	1,212.98	1,059.23	2,272.21	(1,059.23)	0.00	(1,059.23)
300-9403	Intermediate Winter Guard	1,647.27	0.00	0.00	0.00	0.00	1,647.27	0.00	1,647.27
300-9404	LHS Drumline	0.00	0.00	16,867.93	16,867.93	33,735.86	(16,867.93)	0.00	(16,867.93)
300-9405	LJHS Drumline	0.00	0.00	871.37	871.37	1,742.74	(871.37)	0.00	(871.37)
300-9500	LHS Athletic Department	3,023.79	38,957.89	39,922.52	36,344.18	40,332.60	2,613.71	78,763.90	(76,150.19)
300-9505	LHS Captain's Council	0.00	0.00	2,712.18	2,712.18	5,424.36	(2,712.18)	0.00	(2,712.18)
300-9506	Boys Club Volleyball	1,801.80	0.00	0.00	0.00	0.00	1,801.80	0.00	1,801.80

LEBANON CITY SCHOOL DISTRICT

Cash Summary Report

Full Account Code	Description	Initial Cash	MTD Received	FYTD Received N	MTD Expended	FYTD Expended	Fund Balance	Encumbrance	Unencumbered Balance
300-9514	LJHS Athletic Department	\$ 12,229.79	\$ 910.00	\$ 910.00	\$ 8,027.14	\$ 8,968.09	\$ 4,171.70	\$ 9,106.00	\$ (4,934.30)
300-9515	LJHS Athletic Concessions	600.95	0.00	99.05	467.19	1,167.19	(467.19)	1,131.86	(1,599.05)
300-9993	LHS Baseball Team - Historical Society	7,809.13	0.00	0.00	0.00	0.00	7,809.13	0.00	7,809.13
401-9021	St. Francis Auxiliary Services FY21	0.00	0.00	0.00	0.00	0.00	0.00	3,281.30	(3,281.30)
401-9022	ST. Francis Auxiliary Services FY22	60,735.20	0.00	10.31	4,608.93	7,225.28	53,520.23	14,434.38	39,085.85
401-9023	St. Frances Auxiliary Services FY23	0.00	36,726.51	36,726.51	1,016.29	1,016.29	35,710.22	4,957.71	30,752.51
401-9122	Lebanon United Methodist Kindergarten FY22	14,538.83	0.00	2.53	1,639.04	1,938.79	12,602.57	1,190.41	11,412.16
401-9123	Lebanon United Methodist Kindergarten FY23	0.00	4,237.70	4,237.70	0.00	0.00	4,237.70	0.00	4,237.70
401-9222	Lebanon Christian Auxiliary Services FY22	119,267.59	0.00	19.34	77,641.30	91,684.18	27,602.75	11,833.90	15,768.85
401-9223	Lebanon Christian Auxiliary Services FY23	0.00	88,285.15	88,285.15	5,263.83	5,263.83	83,021.32	1,151.12	81,870.20
451-9022	FY 22 Connectivity Grant	4,500.00	0.00	0.00	0.00	0.00	4,500.00	0.00	4,500.00
461-9022	Making Middle Schools Work	106.58	879.70	879.70	0.00	986.28	0.00	0.00	0.00
461-9118	Making Middle Grades Work - Berry	115.34	0.00	0.00	0.00	0.00	115.34	0.00	115.34
467-9020	Student Wellness and Success Fund	316,430.92	0.00	0.00	5,699.21	11,912.07	304,518.85	10,000.00	294,518.85
499-9002	School Bus Purchase Program	180,000.00	0.00	0.00	180,000.00	360,000.00	(180,000.00)	0.00	(180,000.00)
499-9020	School Safety Grant	23,746.25	0.00	0.00	0.00	0.00	23,746.25	0.00	23,746.25
499-9022	PARENT MENTOR GRANT FY 22	7.37	0.00	0.00	(1,431.73)	5,279.83	(5,272.46)	0.00	(5,272.46)
499-9023	Parent Mentor Grant FY 23	27,538.68	0.00	0.00	0.00	0.00	27,538.68	0.00	27,538.68
507-9022	ESSER II GRANT FUNDS (COVID)	203,273.92	297,036.55	339,398.10	64,099.29	606,771.31	(64,099.29)	4,117.00	(68,216.29)
507-9122	ESSER ARP GRANT FUNDS (COVID)	(192,909.24)	40,314.59	233,223.83	32,806.13	73,120.72	(32,806.13)	1,809,895.00	(1,842,701.13)
516-9022	IDEA, PART B FY 22	42,453.71	116,783.43	214,401.87	104,387.10	361,242.68	(104,387.10)	58,024.14	(162,411.24)
516-9023	IDEA, PART B FY 23	0.00	0.00	0.00	12,087.07	12,087.07	(12,087.07)	0.00	(12,087.07)
516-9222	IDEA, Part B ESSER Funds	3,809.00	0.00	0.00	144.00	3,953.00	(144.00)	2,292.00	(2,436.00)
551-9022	Title III, LEP FY 22	1,967.61	50.00	50.00	0.00	2,017.61	0.00	917.61	(917.61)
572-9021	TITLE I FY 21	28,010.69	0.00	0.00	(973.90)	(973.90)	28,984.59	0.00	28,984.59
572-9022	TITLE I FY 22	1,113.17	86,496.93	86,496.93	51,899.38	225,637.06	(138,026.96)	2.94	(138,029.90)
572-9023	TITLE I FY 23	0.00	0.00	0.00	224.74	224.74	(224.74)	0.00	(224.74)
572-9122	Expanding Opportunities Grant FY22	9,661.57	0.00	0.00	447.32	24,246.49	(14,584.92)	0.00	(14,584.92)
584-9022	Title IV-A Student Support and Acad. Enrich.	2,810.33	7,197.93	7,197.93	2,981.94	12,990.20	(2,981.94)	11,788.93	(14,770.87)
587-9022	IDEA, Early Childhood Education FY 22	0.00	2,816.02	2,816.02	(4.48)	2,816.02	0.00	0.00	0.00
587-9122	ARP Early Childhood Education	0.00	1,200.38	1,200.38	0.00	1,200.38	0.00	0.00	0.00

LEBANON CITY SCHOOL DISTRICT

9/13/22 1:28 PM

Cash Summary Report

Full Account Code	Description	Initial Cash	MTD Received	FYTD Received	MTD Expended	FYTD Expended	Fund Balance	Encumbrance	Unencumbered Balance
590-9022	TITLE II-A FY 22	\$ 36,929.22	\$ 21,276.90	\$ 21,276.90	\$ 0.00	\$ 0.00	\$ 58,206.12	\$ 0.00	\$ 58,206.12
Grand Total		\$ 41.360.361.34	\$ 10.143.971.17	\$ 20.324.141.36	\$ 6.465.351.60	\$ 13.040.590.79	\$ 48.643.911.91	\$ 11.693.553.16	\$ 36.950.358.75

LEBANON CITY SCHOOL DISTRICT

Amount	Date Void Date	Reconcile Da	ndor # Status	Name	Date	Check Number Type	Reference Number
\$ 4,125.00	8/31/2022		901055 VOID	WARREN COUNTY ESC	A 8/18/2022	0 ACCOUNTS_PAYA BLE	39547
1,857.00	8/30/2022		901095 VOID	US BANK	A 8/30/2022	0 ACCOUNTS_PAYA BLE	39691
35,133.20			900008 OUTSTANDING	METLIFE	A 8/31/2022	0 ACCOUNTS_PAYA BLE	39848
580.00			60005 OUTSTANDING	ABS MONEY SYSTEMS INC	A 8/5/2022	181157 ACCOUNTS_PAYA BLE	39404
5,633.80		8/31/2022	802831 RECONCILED	ADORAMA INC.	A 8/5/2022	181158 ACCOUNTS_PAYA BLE	39381
178.16		8/31/2022	804036 RECONCILED	AIRGAS USA LLC	A 8/5/2022	181159 ACCOUNTS_PAYA BLE	39366
8,690.00		8/31/2022	809425 RECONCILED	ALCOR SUPPLY COMPANY	A 8/5/2022	181160 ACCOUNTS_PAYA BLE	39349
4,352.28		8/31/2022	808695 RECONCILED	AMAZON CAPITAL SERVICES	A 8/5/2022	181161 ACCOUNTS_PAYA BLE	39343
29.00		8/31/2022	10920 RECONCILED	APPLE INC.	A 8/5/2022	181162 ACCOUNTS_PAYA BLE	39411
175.00		8/31/2022	809914 RECONCILED	ARBITER SPORTS LLC	A 8/5/2022	181163 ACCOUNTS_PAYA BLE	39348
59.00		8/31/2022	10097 RECONCILED	ASCD	A 8/5/2022	181164 ACCOUNTS_PAYA BLE	39398
205.00			805381 OUTSTANDING	AWARDS OF EXCELLENCE	A 8/5/2022	181165 ACCOUNTS_PAYA BLE	39370
32.40		8/31/2022	804212 RECONCILED	AWARDS OF EXCELLENCE	A 8/5/2022	181166 ACCOUNTS_PAYA BLE	39412
1,432.50		8/31/2022	805593 RECONCILED	BAND SHOPPE	A 8/5/2022	181167 ACCOUNTS_PAYA BLE	39342
1,865.00		8/31/2022	807700 RECONCILED	BEST DRIVE LLC	A 8/5/2022	181168 ACCOUNTS_PAYA BLE	39418
125.18		8/31/2022	20488 RECONCILED	BICKFORD; HEATHER	A 8/5/2022	181169 ACCOUNTS_PAYA BLE	39373
7,376.00		8/31/2022	20810 RECONCILED	BRICKER & ECKLER LLP	A 8/5/2022	181170 ACCOUNTS_PAYA BLE	39363
39.94		8/31/2022	21137 RECONCILED	BUTLER; SCOTT	A 8/5/2022	181171 ACCOUNTS_PAYA BLE	39360
41.95		8/31/2022	30188 RECONCILED	CARSON- DELLOSA PUBLISHING CO.	A 8/5/2022	181172 ACCOUNTS_PAYA BLE	39421
5,856.36		8/31/2022	30015 RECONCILED	CDW GOVERNMENT INC.	A 8/5/2022	181173 ACCOUNTS_PAYA BLE	39371
294.97		8/31/2022	809555 RECONCILED	CHRISTENSEN; LANE	A 8/5/2022	181174 ACCOUNTS_PAYA BLE	39415
457.62		8/31/2022	20566 RECONCILED	CINCINNATI BELL	A 8/5/2022	181175 ACCOUNTS_PAYA BLE	39407
957.76		8/31/2022	802718 RECONCILED	CINCINNATI	A 8/5/2022	181176 ACCOUNTS_PAYA	39397

LEBANON CITY SCHOOL DISTRICT

Amount	Reconcile Date Void Date	Vendor # Status	Name	eck Number Type Date	eference Number Che
			BELL	BLE	
\$ 800.00	8/31/2022	31230 RECONCILED	CONNOR ELECTRIC CO.	181177 ACCOUNTS_PAYA 8/5/2022 BLE	39420
431.33	8/31/2022	806880 RECONCILED	CTL CORPORATION	181178 ACCOUNTS_PAYA 8/5/2022 BLE	39406
33.40	8/31/2022	31760 RECONCILED	CULLIGAN	181179 ACCOUNTS_PAYA 8/5/2022 BLE	39390
31,000.00	8/31/2022	802983 RECONCILED	DANIEL F. JONES; CONTRACTOR	181180 ACCOUNTS_PAYA 8/5/2022 BLE	39386
661.7	8/31/2022	40323 RECONCILED	DELL MARKETING L.P.	181181 ACCOUNTS_PAYA 8/5/2022 BLE	39392
161.02	8/31/2022	805582 RECONCILED	DIESEL INJECTION SERVICE CO.	181182 ACCOUNTS_PAYA 8/5/2022 BLE	39364
1,041.35	8/31/2022	40690 RECONCILED	DORN'S BUSINESS SOLUTIONS	181183 ACCOUNTS_PAYA 8/5/2022 BLE	39346
2,730.00	8/31/2022	806217 RECONCILED	EDMENTUM, INC.	181184 ACCOUNTS_PAYA 8/5/2022 BLE	39425
5,196.37	8/31/2022	808282 RECONCILED	EMS LINQ INC	181185 ACCOUNTS_PAYA 8/5/2022 BLE	39345
518.00	8/31/2022	50660 RECONCILED	ENNIS BRITTON CO. LPA	181186 ACCOUNTS_PAYA 8/5/2022 BLE	39424
3,515.68	8/31/2022	60020 RECONCILED	FAIRFIELD CITY SCHOOL DISTRICT	181187 ACCOUNTS_PAYA 8/5/2022 BLE	39356
364.00	8/31/2022	520231 RECONCILED	FISHER; INGA	181188 ACCOUNTS_PAYA 8/5/2022 BLE	39396
833.00	8/31/2022	60300 RECONCILED	FLINN SCIENTIFIC, INC.	181189 ACCOUNTS_PAYA 8/5/2022 BLE	39377
500.00	8/31/2022	809832 RECONCILED	JEFF FRIDAY	181190 ACCOUNTS_PAYA 8/5/2022 BLE	39410
3,200.28	8/31/2022	808652 RECONCILED	FRONTLINE TECHNOLOGIES	181191 ACCOUNTS_PAYA 8/5/2022 BLE	39405
3,917.76	8/31/2022	70430 RECONCILED	GOPHER SPORT & STEM SUPPLIES	181192 ACCOUNTS_PAYA 8/5/2022 BLE	39352
685.33	8/31/2022	804685 RECONCILED	GRAINGER	181193 ACCOUNTS_PAYA 8/5/2022 BLE	39393
846.50	8/31/2022	80813 RECONCILED	HOBART SERVICE	181194 ACCOUNTS_PAYA 8/5/2022 BLE	39380
4,425.00	8/31/2022	807157 RECONCILED	HTG	181195 ACCOUNTS_PAYA 8/5/2022 BLE	39347
1,019.64	8/31/2022	804155 RECONCILED	HOUGHTON MIFFLIN HARCOURT	181196 ACCOUNTS_PAYA 8/5/2022 BLE	39359
72.86	8/31/2022	803354 RECONCILED	INSECT LORE PRODUCTS	181197 ACCOUNTS_PAYA 8/5/2022 BLE	39367

LEBANON CITY SCHOOL DISTRICT

Reference Number Che	eck Number Type Date	Name	Vendor # Status	Reconcile Date Void Date	Amount
39419	181198 ACCOUNTS_PAYA 8/5/2022 BLF.	LAIRD; ALISON	808759 RECONCILED	8/31/2022	\$ 60.00
39344	181199 ACCOUNTS_PAYA 8/5/2022 BLE	LAKESHORE LEARNING MATERIALS	120030 RECONCILED	8/31/2022	1,073.82
39399	181200 ACCOUNTS_PAYA 8/5/2022 BLE	LEBANON AREA CHAMBER OF	120435 RECONCILED	8/31/2022	50.00
39341	181201 ACCOUNTS_PAYA 8/5/2022 BLE	Lebanon Optimist Club	801894 RECONCILED	8/31/2022	54.00
39388	181202 ACCOUNTS_PAYA 8/5/2022 BLE	LEEVER; MICHELLE	807711 RECONCILED	8/31/2022	426.57
39414	181203 ACCOUNTS_PAYA 8/5/2022 BLE	LINEHAUL HEAVY DUTY LLC	805272 RECONCILED	8/31/2022	34.88
39385	181204 ACCOUNTS_PAYA 8/5/2022 BLE	THE LOCKER ROOM	809440 RECONCILED	8/31/2022	8,807.50
39340	181205 ACCOUNTS_PAYA 8/5/2022 BLE	LOGE; MICHAEL	808230 RECONCILED	8/31/2022	239.62
39394	181206 ACCOUNTS_PAYA 8/5/2022 BLE	MINUTEMAN PRESS	131320 RECONCILED	8/31/2022	298.01
39376	181207 ACCOUNTS_PAYA 8/5/2022 BLE	MITCHELL'S PLUMBING INC.	805532 RECONCILED	8/31/2022	3,462.00
39426	181208 ACCOUNTS_PAYA 8/5/2022 BLE	NASCO HEALTHCARE INC.	140010 RECONCILED	8/31/2022	189.75
39355	181209 ACCOUNTS_PAYA 8/5/2022 BLE	NCS PEARSON, INC.	802850 RECONCILED	8/31/2022	1,444.16
39416	181210 ACCOUNTS_PAYA 8/5/2022 BLE	NEOLA; INC.	802173 RECONCILED	8/31/2022	750.00
39358	181211 ACCOUNTS_PAYA 8/5/2022 BLE	O'REILLY AUTO PARTS	808521 RECONCILED	8/31/2022	253.60
39400	181212 ACCOUNTS_PAYA 8/5/2022 BLE	O.A.S.B.O.	150112 RECONCILED	8/31/2022	1,322.00
39408	181213 ACCOUNTS_PAYA 8/5/2022 BLE	OASSA - OH ASSOCIATION OF	150105 RECONCILED	8/31/2022	590.00
39423	181214 ACCOUNTS_PAYA 8/5/2022 BLE	OFFICE DEPOT, INC.	150080 RECONCILED	8/31/2022	55.26
39387	181215 ACCOUNTS_PAYA 8/5/2022 BLE	OHIO CAT	808222 RECONCILED	8/31/2022	445.76
39427	181216 ACCOUNTS_PAYA 8/5/2022 BLE	PATRIOT TEAM DISTRIBUTING INC	804196 RECONCILED	8/31/2022	944.30
39403	181217 ACCOUNTS_PAYA 8/5/2022 BLE	PETROCHOICE OHIO	804199 RECONCILED	8/31/2022	2,560.45
39350	181218 ACCOUNTS_PAYA 8/5/2022 BLE	PHILLIPS SUPPLY CO.	160320 RECONCILED	8/31/2022	9,551.09
39422	181219 ACCOUNTS_PAYA 8/5/2022 BLE	PITNEY BOWES GLOBAL FINANCIAL	160434 RECONCILED	8/31/2022	436.80

LEBANON CITY SCHOOL DISTRICT

Date Amount	Reconcile Date Voi	Vendor # Status	Name	Check Number Type Date	Reference Number Che
\$ 96.00	8/31/2022	808251 RECONCILED	PREMIER OCCUPATIONAL HEALTH	181220 ACCOUNTS_PAYA 8/5/2022 BLE	39378
885.00	8/31/2022	809671 RECONCILED	RAHMBERG STOVER & ASSOCIATES	181221 ACCOUNTS_PAYA 8/5/2022 BLE	39383
3,498.00	8/31/2022	808815 RECONCILED	RIVERSIDE INSIGHTS	181222 ACCOUNTS_PAYA 8/5/2022 BLE	39417
701.68	8/31/2022	805667 RECONCILED	INTERSTATE BILLING SERVICE INC	181223 ACCOUNTS_PAYA 8/5/2022 BLE	39369
1,526.78	8/31/2022	809582 RECONCILED	S&S SCHOOL BUS SEATS AND PARTS	181224 ACCOUNTS_PAYA 8/5/2022 BLE	39375
374.05	8/31/2022	804198 RECONCILED	SAFETY-KLEEN SYSTEMS INC.	181225 ACCOUNTS_PAYA 8/5/2022 BLE	39389
1,813.19	8/31/2022	190326 RECONCILED	SCHOLASTIC MAGAZINES	181226 ACCOUNTS_PAYA 8/5/2022 BLE	39391
1,380.92	8/31/2022	809420 RECONCILED	SCHOOL SPECIALTY LLC	181227 ACCOUNTS_PAYA 8/5/2022 BLE	39362
2,410.00	8/31/2022	807460 RECONCILED	SCREENCASTIFY	181228 ACCOUNTS_PAYA 8/5/2022 BLE	39395
1,411.55	8/31/2022	806386 RECONCILED	THE ORIGINAL SEAT SACK CO.	181229 ACCOUNTS_PAYA 8/5/2022 BLE	39401
1,206.00		191000 OUTSTANDING	SIEFERT'S SPORTS CENTER	181230 ACCOUNTS_PAYA 8/5/2022 BLE	39413
13,313.00	8/31/2022	191013 RECONCILED	SILCO FIRE & SECURITY	181231 ACCOUNTS_PAYA 8/5/2022 BLE	39351
631.40	8/31/2022	191859 RECONCILED	STIGLER SUPPLY CO.	181232 ACCOUNTS_PAYA 8/5/2022 BLE	39374
3,227.20	8/31/2022	807482 RECONCILED	SUNRISE COOPERATIVE INC.	181233 ACCOUNTS_PAYA 8/5/2022 BLE	39354
109.50	8/31/2022	805513 RECONCILED	TEWART, KIMBERLY	181234 ACCOUNTS_PAYA 8/5/2022 BLE	39402
375.00	8/31/2022	200392 RECONCILED	TOWNE PEST CONTROL	181235 ACCOUNTS_PAYA 8/5/2022 BLE	39409
154.38	8/31/2022	611221 RECONCILED	TURPIN; LIBBY	181236 ACCOUNTS_PAYA 8/5/2022 BLE	39365
78.67	8/31/2022	210076 RECONCILED	UNITED ART AND EDUCATION	181237 ACCOUNTS_PAYA 8/5/2022 BLE	39353
1,564.36	8/31/2022	805845 RECONCILED	VISTA HIGHER LEARNING	181238 ACCOUNTS_PAYA 8/5/2022 BLE	39382
201.21	8/31/2022	220900 RECONCILED	CAPITAL ONE	181239 ACCOUNTS_PAYA 8/5/2022 BLE	39368
933.00	8/31/2022	230196 RECONCILED	WARREN COUNTY ESC	181240 ACCOUNTS_PAYA 8/5/2022 BLE	39361
500.00	8/31/2022	809145 RECONCILED	WEATHERWAX;	181241 ACCOUNTS_PAYA 8/5/2022	39384

LEBANON CITY SCHOOL DISTRICT

Amount	Reconcile Date Void Date	Vendor # Status	Name	ck Number Type Date	ence Number Che
			DAWN	BLE	
\$ 23,667.00	8/31/2022	160778 RECONCILED	WORKS INTERNATIONAL INC.	181242 ACCOUNTS_PAYA 8/5/2022 BLE	39372
500.3	8/31/2022	20460 RECONCILED	ZANER-BLOSER, INC.	181243 ACCOUNTS_PAYA 8/5/2022 BLE	39379
5,000.00	8/31/2022	80138 RECONCILED	HAMILTON COUNTY ESC	181244 ACCOUNTS_PAYA 8/9/2022 BLE	39431
28.48	8/31/2022	110545 RECONCILED	KROGER CO.	181245 ACCOUNTS_PAYA 8/9/2022 BLE	39430
257.57	8/31/2022	140010 RECONCILED	NASCO EDUCATION	181246 ACCOUNTS_PAYA 8/9/2022 BLE	39428
158.59	8/31/2022	220900 RECONCILED	CAPITAL ONE	181247 ACCOUNTS_PAYA 8/9/2022 BLE	39429
1,471,859.06		OUTSTANDING	LEBANON CITY SCHOOL DISTRICT	181248 PAYROLL 8/5/2022	39432
2,950.32	8/31/2022	808695 RECONCILED	AMAZON CAPITAL SERVICES	181249 ACCOUNTS_PAYA 8/11/2022 BLE	39444
2,048.00	8/31/2022	10920 RECONCILED	APPLE INC.	181250 ACCOUNTS_PAYA 8/11/2022 BLE	39456
280.00	8/31/2022	809483 RECONCILED	AVID SIGNS PLUS LLC.	181251 ACCOUNTS_PAYA 8/11/2022 BLE	39443
11.00	8/31/2022	805886 RECONCILED	BANTA; TERAH	181252 ACCOUNTS_PAYA 8/11/2022 BLE	39471
133.10	8/31/2022	20330 RECONCILED	BECKMAN ENVIRONMENTA L	181253 ACCOUNTS_PAYA 8/11/2022 BLE	39470
5,000.00	8/31/2022	803654 RECONCILED	BOWERS SUCCESS DEVELOPMENT	181254 ACCOUNTS_PAYA 8/11/2022 BLE	39487
79.82	8/31/2022	802936 RECONCILED	BRUNK; ALEX	181255 ACCOUNTS_PAYA 8/11/2022 BLE	39466
3,025.00	8/31/2022	20934 RECONCILED	BUCKEYE POWER SALES CO. INC.	181256 ACCOUNTS_PAYA 8/11/2022 BLE	39481
41.56		21137 OUTSTANDING	BUTLER; SCOTT	181257 ACCOUNTS_PAYA 8/11/2022 BLE	39485
1,042.00	8/31/2022	806236 RECONCILED	CHARD SNYDER & ASSOCIATES	181258 ACCOUNTS_PAYA 8/11/2022 BLE	39475
6,772.73	8/31/2022	808734 RECONCILED	CINCINNATI CENTER FOR AUTISM	181259 ACCOUNTS_PAYA 8/11/2022 BLE	39476
243.00	8/31/2022	809884 RECONCILED	CINCINNATI OCCUPATIONAL THERAPY INSTITUTE	181260 ACCOUNTS_PAYA 8/11/2022 BLE	39440
56,487.28	8/31/2022	30840 RECONCILED	THE CITY OF	181261 ACCOUNTS_PAYA 8/11/2022	39437

LEBANON CITY SCHOOL DISTRICT

eference Number Che	eck Number Type Date	Name	Vendor # Status	Reconcile Date Void Date	Amount
	BLE	LEBANON			
39477	181262 ACCOUNTS_PAYA 8/11/2022 BLE	COLEMAN; JENNIFER	121078 RECONCILED	8/31/2022	\$ 110.00
39468	181263 ACCOUNTS_PAYA 8/11/2022 BLE	CREECH'S	31579 RECONCILED	8/31/2022	3,190.00
39461	181264 ACCOUNTS_PAYA 8/11/2022 BLE	DECKER EQUIPMENT	802906 RECONCILED	8/31/2022	846.60
39458	181265 ACCOUNTS_PAYA 8/11/2022 BLE	DISCOUNT SCHOOL SUPPLY	40495 RECONCILED	8/31/2022	63.24
39452	181266 ACCOUNTS_PAYA 8/11/2022 BLE	DORN'S BUSINESS SOLUTIONS	40690 RECONCILED	8/31/2022	355.47
39447	181267 ACCOUNTS_PAYA 8/11/2022 BLE	FOLLETT CONTENT SOLUTIONS	809666 RECONCILED	8/31/2022	14,334.43
39484	181268 ACCOUNTS_PAYA 8/11/2022 BLE	FROST BROWN TODD LLC	803510 RECONCILED	8/31/2022	1,822.00
39441	181269 ACCOUNTS_PAYA 8/11/2022 BLE	FUNKE; TRACY	809147 RECONCILED	8/31/2022	1,579.26
39448	181270 ACCOUNTS_PAYA 8/11/2022 BLE	HADDIX; GINGER	809701 RECONCILED	8/31/2022	4.38
39457	181271 ACCOUNTS_PAYA 8/11/2022 BLE	HAMILTON COUNTY ESC	80138 RECONCILED	8/31/2022	1,710.00
39464	181272 ACCOUNTS_PAYA 8/11/2022 BLE	HILKERT; ADDISON	809936 RECONCILED	8/31/2022	185.00
39460	181273 ACCOUNTS_PAYA 8/11/2022 BLE	HOGAN; PAULA	80793 OUTSTANDING		140.00
39433	181274 ACCOUNTS_PAYA 8/11/2022 BLE	HTG	807157 RECONCILED	8/31/2022	2,031.25
39479	181275 ACCOUNTS_PAYA 8/11/2022 BLE	IBS OF OHIO RIVER VALLEY	804243 RECONCILED	8/31/2022	990.32
39451	181276 ACCOUNTS_PAYA 8/11/2022 BLE	KLETZLY; BETH	110410 RECONCILED	8/31/2022	114.50
39455	181277 ACCOUNTS_PAYA 8/11/2022 BLE	KOENIG EQUIPMENT	808194 RECONCILED	8/31/2022	278.11
39474	181278 ACCOUNTS_PAYA 8/11/2022 BLE	LAMINATION DEPOT INC.	802116 RECONCILED	8/31/2022	615.00
39449	181279 ACCOUNTS_PAYA 8/11/2022 BLE	LANGUAGE CIRCLE ENTERPRISES INC	809907 RECONCILED	8/31/2022	2,996.00
39463	181280 ACCOUNTS_PAYA 8/11/2022 BLE	LHS AFTER-PROM COMMITTEE	802013 RECONCILED	8/31/2022	5,033.64
39450	181281 ACCOUNTS_PAYA 8/11/2022 BLE	MINUTEMAN PRESS	131320 RECONCILED	8/31/2022	244.15
39445	181282 ACCOUNTS_PAYA 8/11/2022 BLE	NATIONAL SCHOOL FORMS, IN	806145 RECONCILED	8/31/2022	1,461.00

LEBANON CITY SCHOOL DISTRICT

Amount	Reconcile Date Void Date	Vendor # Status	Name	ock Number Type Date	eference Number Che
\$ 13.52	8/31/2022	808521 RECONCILED	O'REILLY AUTO PARTS	181283 ACCOUNTS_PAYA 8/11/2022 BLE	39465
215.00	8/31/2022	150105 RECONCILED	OASSA - OH ASSOCIATION OF	181284 ACCOUNTS_PAYA 8/11/2022 BLE	39483
751.90	8/31/2022	808222 RECONCILED	OHIO CAT	181285 ACCOUNTS_PAYA 8/11/2022 BLE	39488
684.28	8/31/2022	804196 RECONCILED	PATRIOT TEAM DISTRIBUTING INC	181286 ACCOUNTS_PAYA 8/11/2022 BLE	39442
45.00	8/31/2022	140037 RECONCILED	PEARSON EDUCATION INC	181287 ACCOUNTS_PAYA 8/11/2022 BLE	39453
1,670.00	8/31/2022	808251 RECONCILED	PREMIER OCCUPATIONAL HEALTH	181288 ACCOUNTS_PAYA 8/11/2022 BLE	39446
4,117.00	8/31/2022	809135 RECONCILED	PURE WATER PARTNERS	181289 ACCOUNTS_PAYA 8/11/2022 BLE	39439
116.90	8/31/2022	180182 RECONCILED	REALLY GOOD STUFF, LLC	181290 ACCOUNTS_PAYA 8/11/2022 BLE	39454
1,364.30	8/31/2022	803358 RECONCILED	ROCHESTER 100 INC.	181291 ACCOUNTS_PAYA 8/11/2022 BLE	39438
16.25	8/31/2022	804961 RECONCILED	ROTELLO; ALISHA	181292 ACCOUNTS_PAYA 8/11/2022 BLE	39469
519.00	8/31/2022	804873 RECONCILED	RUMPKE OF OHIO INC.	181293 ACCOUNTS_PAYA 8/11/2022 BLE	39434
358,132.00	8/31/2022	805667 RECONCILED	INTERSTATE BILLING SERVICE INC	181294 ACCOUNTS_PAYA 8/11/2022 BLE	39436
78.75	8/31/2022	809582 RECONCILED	S&S SCHOOL BUS SEATS AND PARTS	181295 ACCOUNTS_PAYA 8/11/2022 BLE	39459
202.50	8/31/2022	190293 RECONCILED	SCHOLASTIC INC.	181296 ACCOUNTS_PAYA 8/11/2022 BLE	39486
2,674.48	8/31/2022	190356 RECONCILED	SCHOOL DATEBOOKS INC.	181297 ACCOUNTS_PAYA 8/11/2022 BLE	39482
2,249.3	8/31/2022	806536 RECONCILED	SHP LEADING DESIGN	181298 ACCOUNTS_PAYA 8/11/2022 BLE	39473
1,104.50	8/31/2022	191013 RECONCILED	SILCO FIRE & SECURITY	181299 ACCOUNTS_PAYA 8/11/2022 BLE	39467
160.95	8/31/2022	805688 RECONCILED	TEPE, LINDSEY	181300 ACCOUNTS_PAYA 8/11/2022 BLE	39462
1,250.00	8/31/2022	200392 RECONCILED	TOWNE PEST CONTROL	181301 ACCOUNTS_PAYA 8/11/2022 BLE	39480
504.3	8/31/2022	220162 RECONCILED	VERTICAL SYSTEMS ELEVATOR	181302 ACCOUNTS_PAYA 8/11/2022 BLE	39435
81.25		40812 OUTSTANDING	VIRES; CHRISTINA	181303 ACCOUNTS_PAYA 8/11/2022 BLE	39472
14,891.58	8/31/2022	20460 RECONCILED	ZANER-BLOSER,	181304 ACCOUNTS_PAYA 8/11/2022	39478

LEBANON CITY SCHOOL DISTRICT

eference Number Che	ck Number Type Date	Name	Vendor # Status	Reconcile Date Void Date	Amount
	BLE	INC.			
39489	181305 ACCOUNTS_PAYA 8/12/2022 BLE	PANTLING; KEITH	809109 RECONCILED	8/31/2022	\$ 4,000.00
39490	181306 ACCOUNTS_PAYA 8/12/2022 BLE	ROBERT REYNOLDS	809929 RECONCILED	8/31/2022	4,343.80
39491	181307 PAYROLL 8/19/2022	LEBANON CITY SCHOOL DISTRICT	OUTSTANDING		1,653,505.37
39519	181308 ACCOUNTS_PAYA 8/18/2022 BLE	Ace Hardware W.C.	802545 OUTSTANDING		39.45
39493	181309 ACCOUNTS_PAYA 8/18/2022 BLE	AMAZON CAPITAL SERVICES	808695 RECONCILED	8/31/2022	3,869.22
39517	181310 ACCOUNTS_PAYA 8/18/2022 BLE	ARAMARK UNIFORM SERVICES	10925 RECONCILED	8/31/2022	246.14
39500	181311 ACCOUNTS_PAYA 8/18/2022 BLE	TREASURER OF STATE	520037 RECONCILED	8/31/2022	1,164.40
39514	181312 ACCOUNTS_PAYA 8/18/2022 BLE	BASA	20210 RECONCILED	8/31/2022	1,910.96
39536	181313 ACCOUNTS_PAYA 8/18/2022 BLE	BICKFORD; HEATHER	20488 RECONCILED	8/31/2022	323.00
39539	181314 ACCOUNTS_PAYA 8/18/2022 BLE	BRICKER & ECKLER LLP	20810 RECONCILED	8/31/2022	11,215.50
39525	181315 ACCOUNTS_PAYA 8/18/2022 BLE	BSN SPORTS , LLC	20920 RECONCILED	8/31/2022	6,707.88
39527	181316 ACCOUNTS_PAYA 8/18/2022 BLE	COCA COLA BOTTLING CO.	807475 RECONCILED	8/31/2022	182.70
39507	181317 ACCOUNTS_PAYA 8/18/2022 BLE	CREECH'S	31579 RECONCILED	8/31/2022	25,525.00
39546	181318 ACCOUNTS_PAYA 8/18/2022 BLE	DAYTON RELIABLE AIR FILTER	802934 VOID	8/25/2022	492.68
39511	181319 ACCOUNTS_PAYA 8/18/2022 BLE	DECKER EQUIPMENT	802906 RECONCILED	8/31/2022	428.40
39548	181320 ACCOUNTS_PAYA 8/18/2022 BLE	DELL MARKETING L.P.	40323 RECONCILED	8/31/2022	630.24
39509	181321 ACCOUNTS_PAYA 8/18/2022 BLE	DORN'S BUSINESS SOLUTIONS	40690 RECONCILED	8/31/2022	589.78
39537	181322 ACCOUNTS_PAYA 8/18/2022 BLE	EASTERN CINCINNATI CONFERENCE	809129 RECONCILED	8/31/2022	8,425.00
39538	181323 ACCOUNTS_PAYA 8/18/2022 BLE	FOLLETT CONTENT SOLUTIONS	809666 RECONCILED	8/31/2022	11,906.35
39544	181324 ACCOUNTS_PAYA 8/18/2022 BLE	FROST BROWN TODD LLC	803510 RECONCILED	8/31/2022	298.00

LEBANON CITY SCHOOL DISTRICT

Reference Number C	check Number Type Date	Name	Vendor # Status	Reconcile Date Void Date	Amount
39523	181325 ACCOUNTS_PAYA 8/18/2022 BLE	ACCO BRANDS USA LLC	70079 RECONCILED	8/31/2022	\$ 565.00
39499	181326 ACCOUNTS_PAYA 8/18/2022 BLE	GRAINGER	804685 RECONCILED	8/31/2022	455.98
39530	181327 ACCOUNTS_PAYA 8/18/2022 BLE	GRANT US HOPE	808550 OUTSTANDING		1,053.73
39543	181328 ACCOUNTS_PAYA 8/18/2022 BLE	HARRIS, SALLY	610847 RECONCILED	8/31/2022	46.25
39502	181329 ACCOUNTS_PAYA 8/18/2022 BLE	HENRY SCHEIN INC.	801880 RECONCILED	8/31/2022	2,859.34
39550	181330 ACCOUNTS_PAYA 8/18/2022 BLE	IKEA U.S. RETAIL LLC	807287 RECONCILED	8/31/2022	229.99
39495	181331 ACCOUNTS_PAYA 8/18/2022 BLE	J.W. PEPPER & SON INC.	802092 RECONCILED	8/31/2022	877.70
39540	181332 ACCOUNTS_PAYA 8/18/2022 BLE	KINDELL; CAROLINE	80656 RECONCILED	8/31/2022	41.50
39498	181333 ACCOUNTS_PAYA 8/18/2022 BLE	KLETZLY; BETH	110410 RECONCILED	8/31/2022	1,000.00
39535	181334 ACCOUNTS_PAYA 8/18/2022 BLE	KOENIG EOUIPMENT	808194 RECONCILED	8/31/2022	202.60
39529	181335 ACCOUNTS_PAYA 8/18/2022 BLE	KRIES; DANIELLE	110542 RECONCILED	8/31/2022	74.01
39505	181336 ACCOUNTS_PAYA 8/18/2022 BLE	KROGER CO.	110545 RECONCILED	8/31/2022	386.37
39542	181337 ACCOUNTS_PAYA 8/18/2022 BLE	LINEHAUL HEAVY DUTY LLC	805272 RECONCILED	8/31/2022	56.00
39504	181338 ACCOUNTS_PAYA 8/18/2022 BLE	LOWE'S	121095 RECONCILED	8/31/2022	148.91
39497	181339 ACCOUNTS_PAYA 8/18/2022 BLE	MIAMI VALLEY TEAM SPORTS	131055 RECONCILED	8/31/2022	4,985.00
39534	181340 ACCOUNTS_PAYA 8/18/2022 BLE	NCS PEARSON, INC.	802850 RECONCILED	8/31/2022	6,697.85
39496	181341 ACCOUNTS_PAYA 8/18/2022 BLE	O'REILLY AUTO PARTS	808521 RECONCILED	8/31/2022	145.02
39503	181342 ACCOUNTS_PAYA 8/18/2022 BLE	O.A.S.B.O.	150112 RECONCILED	8/31/2022	500.00
39510	181343 ACCOUNTS_PAYA 8/18/2022 BLE	OAPSA TREASURER	806147 OUTSTANDING		125.00
39551	181344 ACCOUNTS_PAYA 8/18/2022 BLE	OASPA	150106 RECONCILED	8/31/2022	150.00
39492	181345 ACCOUNTS_PAYA 8/18/2022 BLE	OFFICE DEPOT, INC.	150080 RECONCILED	8/31/2022	2,946.56
39531	181346 ACCOUNTS_PAYA 8/18/2022 BLE	OHIO CAT	808222 RECONCILED	8/31/2022	319.27
39506	181347 ACCOUNTS_PAYA 8/18/2022 BLE	PALMIERI; SUSAN	160045 RECONCILED	8/31/2022	22.27
39541	181348 ACCOUNTS_PAYA 8/18/2022 BLE	PATRIOT TEAM DISTRIBUTING	804196 RECONCILED	8/31/2022	121.37

LEBANON CITY SCHOOL DISTRICT

Amount	Reconcile Date Void Date	Vendor # Status	Name	eck Number Type Date	ference Number Chec
			INC		
\$ 296.76	8/31/2022	808185 RECONCILED	PATTERSON POPE	181349 ACCOUNTS_PAYA 8/18/2022 BLE	39522
1,175.00	8/31/2022	805929 RECONCILED	PK PRESSURE KLEEN, INC.	181350 ACCOUNTS_PAYA 8/18/2022 BLE	39549
500.00		809938 OUTSTANDING	RESIDENTIAL COMMUNITY CARE	181351 ACCOUNTS_PAYA 8/18/2022 BLE	39508
25.00	8/31/2022	809939 RECONCILED	RIEGLE; TAYLAH	181352 ACCOUNTS_PAYA 8/18/2022 BLE	39515
710.50	8/31/2022	803358 RECONCILED	ROCHESTER 100 INC.	181353 ACCOUNTS_PAYA 8/18/2022 BLE	39524
246.52	8/31/2022	805470 RECONCILED	SAUNDERS, ANGELA	181354 ACCOUNTS_PAYA 8/18/2022 BLE	39545
45.45		809420 OUTSTANDING	SCHOOL SPECIALTY LLC	181355 ACCOUNTS_PAYA 8/18/2022 BLE	39528
622.00	8/31/2022	191000 RECONCILED	SIEFERT'S SPORTS CENTER	181356 ACCOUNTS_PAYA 8/18/2022 BLE	39512
405.00	8/31/2022	807099 RECONCILED	SIMCOE; JASON	181357 ACCOUNTS_PAYA 8/18/2022 BLE	39521
280.76		802032 OUTSTANDING	Smith; Sandra	181358 ACCOUNTS_PAYA 8/18/2022 BLE	39501
15,227.75	8/31/2022	808737 RECONCILED	SOUTHWEST	181359 ACCOUNTS_PAYA 8/18/2022	39552
125.00	8/31/2022	809244 RECONCILED	OHIO COUNCIL SPEAR IT SHOP	BLE 181360 ACCOUNTS_PAYA 8/18/2022	39516
268.53	8/31/2022	804156 RECONCILED	LLC STAPLES BUSINESS ADVANTAGE	BLE 181361 ACCOUNTS_PAYA 8/18/2022 BLE	39513
3,992.00	8/31/2022	191837 RECONCILED	STERLING PAPER COMPANY	181362 ACCOUNTS_PAYA 8/18/2022 BLE	39526
140.72		807245 OUTSTANDING	TEACHER DIRECT	181363 ACCOUNTS_PAYA 8/18/2022 BLE	39533
14,444.75	8/31/2022	805845 RECONCILED	VISTA HIGHER LEARNING	181364 ACCOUNTS_PAYA 8/18/2022 BLE	39494
192.00		230194 OUTSTANDING	WARREN COUNTY	181365 ACCOUNTS_PAYA 8/18/2022 BLE	39532
10,125.00	8/31/2022	230196 RECONCILED	WARREN COUNTY ESC	181366 ACCOUNTS_PAYA 8/18/2022 BLE	39520
4,700.00	8/31/2022	805396 RECONCILED	HUDL	181367 ACCOUNTS_PAYA 8/22/2022	39553
1,075.20	8/31/2022	803345 RECONCILED	4IMPRINT, INC.	BLE 181368 ACCOUNTS_PAYA 8/24/2022	39568
2,043.83	8/31/2022	808695 RECONCILED	AMAZON CAPITAL	BLE 181369 ACCOUNTS_PAYA 8/24/2022 BLE	39566
87,469.00		803768 OUTSTANDING	SERVICES AMERICAN EXPRESS	181370 ACCOUNTS_PAYA 8/24/2022 BLE	39554

LEBANON CITY SCHOOL DISTRICT

Amount	Reconcile Date Void Date	Vendor # Status	Name	Number Type Date	Reference Number Che
\$ 352.97	8/31/2022	804900 RECONCILED	ANDERSON'S	181371 ACCOUNTS_PAYA 8/24/2022 BLE	39574
261.63	8/31/2022	10925 RECONCILED	ARAMARK UNIFORM SERVICES	181372 ACCOUNTS_PAYA 8/24/2022 BLE	39565
320.00		805370 OUTSTANDING	ARCHBISHOP MOELLER H.S.	181373 ACCOUNTS_PAYA 8/24/2022 BLE	39584
89.00		10097 OUTSTANDING	ASCD	181374 ACCOUNTS_PAYA 8/24/2022 BLE	39583
163.00	8/31/2022	809483 RECONCILED	AVID SIGNS PLUS LLC.	181375 ACCOUNTS_PAYA 8/24/2022 BLE	39606
234.75		804212 OUTSTANDING	AWARDS OF EXCELLENCE	181376 ACCOUNTS_PAYA 8/24/2022 BLE	39582
823.20		802225 OUTSTANDING	BANCROFT SPORTS LTD.	181377 ACCOUNTS_PAYA 8/24/2022 BLE	39573
223.71	8/31/2022	805593 RECONCILED	BAND SHOPPE	181378 ACCOUNTS_PAYA 8/24/2022 BLE	39564
325.00	8/31/2022	20210 RECONCILED	BASA	181379 ACCOUNTS_PAYA 8/24/2022 BLE	39591
389.60	8/31/2022	807846 RECONCILED	BOOKPAL LLC	181380 ACCOUNTS_PAYA 8/24/2022 BLE	39590
2,529.27	8/31/2022	808620 RECONCILED	BULK BOOKSTORE	181381 ACCOUNTS_PAYA 8/24/2022 BLE	39611
220.00		30303 OUTSTANDING	CENTERVILLE HIGH SCHOOL	181382 ACCOUNTS_PAYA 8/24/2022 BLE	39604
71.74		130074 OUTSTANDING	CONNER; LAURA	181383 ACCOUNTS_PAYA 8/24/2022 BLE	39589
1,890.00	8/31/2022	31579 RECONCILED	CREECH'S	181384 ACCOUNTS_PAYA 8/24/2022 BLE	39602
3,350.40	8/31/2022	806500 RECONCILED	CUSTOM INK	181385 ACCOUNTS_PAYA 8/24/2022 BLE	39560
398.17		802133 OUTSTANDING	Daniel; Tiffany	181386 ACCOUNTS_PAYA 8/24/2022 BLE	39595
2,062.25	8/31/2022	40323 RECONCILED	DELL MARKETING L.P.	181387 ACCOUNTS_PAYA 8/24/2022 BLE	39561
1,750.00	8/31/2022	808335 RECONCILED	DID YOU KNOW PUBLISHING INC	181388 ACCOUNTS_PAYA 8/24/2022 BLE	39612
85.58	8/31/2022	40690 RECONCILED	DORN'S BUSINESS SOLUTIONS	181389 ACCOUNTS_PAYA 8/24/2022 BLE	39567
2,851.11	8/31/2022	809666 RECONCILED	FOLLETT CONTENT SOLUTIONS	181390 ACCOUNTS_PAYA 8/24/2022 BLE	39563
211.67	8/31/2022	70530 RECONCILED	GRALER; MARK	181391 ACCOUNTS_PAYA 8/24/2022 BLE	39592
178.21		808550 OUTSTANDING	GRANT US HOPE	181392 ACCOUNTS_PAYA 8/24/2022 BLE	39556
75.00		809500 OUTSTANDING	HANNAH; JOSH	181393 ACCOUNTS_PAYA 8/24/2022	39588

LEBANON CITY SCHOOL DISTRICT

Amount	Reconcile Date Void Date	Vendor # Status	Name	eck Number Type Date	Reference Number Ch
				BLE	
\$ 6,750.00		803575 OUTSTANDING	HEALTHCARE PROCESS	181394 ACCOUNTS_PAYA 8/24/2022 BLE	39559
9.74	8/31/2022	801880 RECONCILED	HENRY SCHEIN INC.	181395 ACCOUNTS_PAYA 8/24/2022 BLE	39610
275.00	8/31/2022	807157 RECONCILED	HTG	181396 ACCOUNTS_PAYA 8/24/2022 BLE	39594
200.00		80952 OUTSTANDING	HOPEWELL JR. SCHOOL	181397 ACCOUNTS_PAYA 8/24/2022 BLE	39585
352.44	8/31/2022	802092 RECONCILED	J.W. PEPPER & SON INC.	181398 ACCOUNTS_PAYA 8/24/2022 BLE	39607
125.00		110370 OUTSTANDING	KIWANIS CLUB OF LEBANON	181399 ACCOUNTS_PAYA 8/24/2022 BLE	39613
2,896.34	8/31/2022	110442 RECONCILED	KOCH REFRIGERATION CO.	181400 ACCOUNTS_PAYA 8/24/2022 BLE	39572
200.00	8/31/2022	802891 RECONCILED	LAKOTA PLAINS ATHLETIC BOOSTER	181401 ACCOUNTS_PAYA 8/24/2022 BLE	39562
88.12	8/31/2022	130954 RECONCILED	MEYER; ANGELA RENA	181402 ACCOUNTS_PAYA 8/24/2022 BLE	39580
121.38	8/31/2022	131320 RECONCILED	MINUTEMAN PRESS	181403 ACCOUNTS_PAYA 8/24/2022 BLE	39605
11,051.62	8/31/2022	131456 RECONCILED	MOBILCOMM INC.	181404 ACCOUNTS_PAYA 8/24/2022 BLE	39599
300.00	8/31/2022	150112 RECONCILED	O.A.S.B.O.	181405 ACCOUNTS_PAYA 8/24/2022 BLE	39581
125.00		806147 OUTSTANDING	OAPSA TREASURER	181406 ACCOUNTS_PAYA 8/24/2022 BLE	39593
200.00		150106 OUTSTANDING	OASPA	181407 ACCOUNTS_PAYA 8/24/2022 BLE	39597
35.00		809585 OUTSTANDING	OHIO DEPT OF AGRICULTURE	181408 ACCOUNTS_PAYA 8/24/2022 BLE	39571
88.11	8/31/2022	150457 RECONCILED	OTC BRANDS INC.	181409 ACCOUNTS_PAYA 8/24/2022 BLE	39578
375.00	8/31/2022	610088 RECONCILED	OSBA	181410 ACCOUNTS_PAYA 8/24/2022 BLE	39586
25.24	8/31/2022	160045 RECONCILED	PALMIERI; SUSAN	181411 ACCOUNTS_PAYA 8/24/2022 BLE	39577
389.68	8/31/2022	160213 RECONCILED	PERIPOLE INC	181412 ACCOUNTS_PAYA 8/24/2022 BLE	39608
97.00	8/31/2022	180182 RECONCILED	REALLY GOOD STUFF, LLC	181413 ACCOUNTS_PAYA 8/24/2022 BLE	39557
200.00		802578 OUTSTANDING	ROSS LOCAL SCHOOL DISTRICT	181414 ACCOUNTS_PAYA 8/24/2022 BLE	39600
4,040.71	8/31/2022	804873 RECONCILED	RUMPKE OF OHIO INC.	181415 ACCOUNTS_PAYA 8/24/2022 BLE	39558

LEBANON CITY SCHOOL DISTRICT

Reference Number Check	Number Type Date	Name	Vendor # Status	Reconcile Date Void Date	Amount
39569	181416 ACCOUNTS_PAYA 8/24/2022 BLE	SACRED HEART OF JESUS CHURCH	809106 OUTSTANDING		\$ 170.00
39598	181417 ACCOUNTS_PAYA 8/24/2022 BLE	SCHOOL DATEBOOKS INC.	190356 RECONCILED	8/31/2022	2,310.83
39570	181418 ACCOUNTS_PAYA 8/24/2022 BLE	SCHOOL HEALTH CORPORATION	190388 RECONCILED	8/31/2022	197.50
39609	181419 ACCOUNTS_PAYA 8/24/2022 BLE	SCHOOLHOUSE EDUCATIONAL SRVCS.	806429 RECONCILED	8/31/2022	69.00
39579	181420 ACCOUNTS_PAYA 8/24/2022 BLE	SECURE TRANSPORTATIO N	807870 RECONCILED	8/31/2022	3,147.00
39575	181421 ACCOUNTS_PAYA 8/24/2022 BLE	SERSION; ANDREW	809340 OUTSTANDING		485.16
39576	181422 ACCOUNTS_PAYA 8/24/2022 BLE	SHP LEADING DESIGN	806536 OUTSTANDING		1,405.85
39614	181423 ACCOUNTS_PAYA 8/24/2022 BLE	SOUTHWEST OHIO COUNCIL	808737 RECONCILED	8/31/2022	5,602.25
39555	181424 ACCOUNTS_PAYA 8/24/2022 BLE	TEACHER DIRECT	807245 OUTSTANDING		701.52
39603	181425 ACCOUNTS_PAYA 8/24/2022 BLE	CAPITAL ONE	220900 OUTSTANDING		22.20
39596	181426 ACCOUNTS_PAYA 8/24/2022 BLE	WATTS: JAMES	230280 RECONCILED	8/31/2022	700.00
39587	181427 ACCOUNTS_PAYA 8/24/2022 BLE	ZANER-BLOSER, INC.	20460 RECONCILED	8/31/2022	10,840.05
39637	181428 ACCOUNTS_PAYA 8/25/2022 BLE	CBTS	20563 RECONCILED	8/31/2022	43.72
39643	181429 ACCOUNTS_PAYA 8/25/2022 BLE	BUCKEYE POWER SALES CO. INC.	20934 RECONCILED	8/31/2022	43.19
39624	181430 ACCOUNTS_PAYA 8/25/2022 BLE	CDW GOVERNMENT INC.	30015 OUTSTANDING		25,584.81
39623	181431 ACCOUNTS_PAYA 8/25/2022 BLE	CAROLINA BIOLOGICAL SUPPLY CO.	30187 RECONCILED	8/31/2022	610.97
39635	181432 ACCOUNTS_PAYA 8/25/2022 BLE	CONNOR ELECTRIC CO.	31230 OUTSTANDING		311.17
39626	181433 ACCOUNTS_PAYA 8/25/2022 BLE	DELL MARKETING L.P.	40323 RECONCILED	8/31/2022	664.80
39618	181434 ACCOUNTS_PAYA 8/25/2022 BLE	FLINN SCIENTIFIC, INC.	60300 RECONCILED	8/31/2022	815.45
39616	181435 ACCOUNTS_PAYA 8/25/2022 BLE	HAMILTON COUNTY ESC	80138 RECONCILED	8/31/2022	300.00
39622	181436 ACCOUNTS_PAYA 8/25/2022 BLE	KOI AUTO PARTS	120430 OUTSTANDING		54.89
39641	181437 ACCOUNTS_PAYA 8/25/2022	LINSLEY; EMILY	120778 OUTSTANDING		330.55
		12 a	604		

LEBANON CITY SCHOOL DISTRICT

Amount	Reconcile Date Void Date	Vendor # Status	Name	eck Number Type Date	eference Number Che
				BLE	
\$ 61.28	8/31/2022	150080 RECONCILED	OFFICE DEPOT, INC.	181438 ACCOUNTS_PAYA 8/25/2022 BLE	39619
436.80	8/31/2022	160434 RECONCILED	PITNEY BOWES GLOBAL FINANCIAL	181439 ACCOUNTS_PAYA 8/25/2022 BLE	39625
351.49	8/31/2022	220129 RECONCILED	VERNIER SOFTWARE	181440 ACCOUNTS_PAYA 8/25/2022 BLE	39634
12.58		802545 OUTSTANDING	Ace Hardware W.C.	181441 ACCOUNTS_PAYA 8/25/2022 BLE	39615
492.68	8/31/2022	802934 RECONCILED	DAYTON RELIABLE AIR FILTER	181442 ACCOUNTS_PAYA 8/25/2022 BLE	39627
24.00		804212 OUTSTANDING	AWARDS OF EXCELLENCE	181443 ACCOUNTS_PAYA 8/25/2022 BLE	39631
5,443.00	8/31/2022	805427 RECONCILED	EMERGE IT SOLUTIONS	181444 ACCOUNTS_PAYA 8/25/2022 BLE	39633
2,648.62	8/31/2022	805845 RECONCILED	VISTA HIGHER LEARNING	181445 ACCOUNTS_PAYA 8/25/2022 BLE	39639
12,900.06		806366 OUTSTANDING	NAVIANCE, INC.	181446 ACCOUNTS_PAYA 8/25/2022 BLE	39629
448.67	8/31/2022	806504 RECONCILED	KOSINS TENTS AND EVENTS	181447 ACCOUNTS_PAYA 8/25/2022 BLE	39642
78.34	8/31/2022	808222 RECONCILED	OHIO CAT	181448 ACCOUNTS_PAYA 8/25/2022 BLE	39617
13,800.00		808235 OUTSTANDING	NEWSELA INC.	181449 ACCOUNTS_PAYA 8/25/2022 BLE	39628
325.79		808521 OUTSTANDING	O'REILLY AUTO PARTS	181450 ACCOUNTS_PAYA 8/25/2022 BLE	39630
18,050.09	8/31/2022	808652 RECONCILED	FRONTLINE TECHNOLOGIES	181451 ACCOUNTS_PAYA 8/25/2022 BLE	39640
2,910.58		808695 OUTSTANDING	AMAZON CAPITAL SERVICES	181452 ACCOUNTS_PAYA 8/25/2022 BLE	39620
16,680.00	8/31/2022	808891 RECONCILED	LITERACY RESOURCES LLC	181453 ACCOUNTS_PAYA 8/25/2022 BLE	39621
4,757.02		808915 OUTSTANDING	FACILITIES MANAGEMENT EXPRESS	181454 ACCOUNTS_PAYA 8/25/2022 BLE	39632
2,667.60	8/31/2022	809633 RECONCILED	WILSON LANGUAGE TRAINING	181455 ACCOUNTS_PAYA 8/25/2022 BLE	39638
1,199.00		809882 OUTSTANDING	FIREPLACE INC	181456 ACCOUNTS_PAYA 8/25/2022 BLE	39636
268.34		10925 OUTSTANDING	ARAMARK UNIFORM SERVICES	181457 ACCOUNTS_PAYA 8/30/2022 BLE	39698
384.95		20520 OUTSTANDING	BLICK ART	181458 ACCOUNTS_PAYA 8/30/2022	39696

LEBANON CITY SCHOOL DISTRICT

Void Date Amount	Reconcile Date Void Date	Vendor # Status	Name	Type Date	ber Check Number	Reference Number
			MATERIALS	3		
\$ 161.98		20934 OUTSTANDING	BUCKEYE POWER SALES CO. INC.	COUNTS_PAYA 8/30/2022 E		39659
2,019.42		30015 OUTSTANDING	CDW GOVERNMENT INC.	COUNTS_PAYA 8/30/2022 E		39648
206.16		30810 OUTSTANDING	CINTAS	COUNTS_PAYA 8/30/2022 E		39666
10,059.34		31381 OUTSTANDING	CORPORATE DOCUMENT SOLUTIONS	COUNTS_PAYA 8/30/2022		39669
137.30		31760 OUTSTANDING	CULLIGAN	COUNTS_PAYA 8/30/2022		39690
196.31		40055 OUTSTANDING	DALTON; BRIAN	COUNTS_PAYA 8/30/2022		39705
66.75		40352 OUTSTANDING	DEMCO INC.	COUNTS_PAYA 8/30/2022		39694
4,843.94		40690 OUTSTANDING	DORN'S BUSINESS SOLUTIONS	COUNTS_PAYA 8/30/2022 E		39654
2,121.22		50555 OUTSTANDING	U.S. BANK	COUNTS_PAYA 8/30/2022 E		39652
248.15		110442 OUTSTANDING	KOCH REFRIGERATION CO.	COUNTS_PAYA 8/30/2022		39689
370.22		120430 OUTSTANDING	KOI AUTO PARTS	COUNTS_PAYA 8/30/2022		39685
90.00		131480 OUTSTANDING	MODERN OFFICE METHODS	COUNTS_PAYA 8/30/2022		39662
525.00		150136 OUTSTANDING	OHIO ACTE	COUNTS_PAYA 8/30/2022		39661
75.00		160043 OUTSTANDING	PALMER; LORI	COUNTS_PAYA 8/30/2022		39644
85,735.05		230196 OUTSTANDING	WARREN COUNTY ESC	COUNTS_PAYA 8/30/2022		39673
89.98		230248 OUTSTANDING	WARREN COUNTY BOARD OF DD	COUNTS_PAYA 8/30/2022		39708
220.00		802092 OUTSTANDING	J.W. PEPPER & SON INC.	COUNTS_PAYA 8/30/2022		39672
225.00		802210 OUTSTANDING	BMPA	COUNTS_PAYA 8/30/2022	704 181476	39704
754.98		802952 OUTSTANDING	SWEETWATER SOUND INC.	COUNTS_PAYA 8/30/2022	181477	39667
8,500.00		802983 OUTSTANDING	DANIEL F. JONES; CONTRACTOR	COUNTS_PAYA 8/30/2022	181478	39660
182.38		804024 OUTSTANDING	OMNI CHEER	COUNTS_PAYA 8/30/2022	181479	39683

LEBANON CITY SCHOOL DISTRICT

Reference Number Chec	k Number Type Date	Name	Vendor # Status	Reconcile Date Void Date Amount
39693	181480 ACCOUNTS_PAYA 8/30/2022 BLE	PATRIOT TEAM DISTRIBUTING INC	804196 OUTSTANDING	\$ 513.37
39677	181481 ACCOUNTS_PAYA 8/30/2022 BLE	IBS OF OHIO RIVER VALLEY	804243 OUTSTANDING	247.58
39653	181482 ACCOUNTS_PAYA 8/30/2022 BLE	Butler, Ray	804589 OUTSTANDING	1,000.00
39658	181483 ACCOUNTS_PAYA 8/30/2022 BLE	ANDERSON'S	804900 OUTSTANDING	479.20
39655	181484 ACCOUNTS_PAYA 8/30/2022 BLE	LINEHAUL HEAVY DUTY LLC	805272 OUTSTANDING	155.98
39668	181485 ACCOUNTS_PAYA 8/30/2022 BLE	EMERGE IT SOLUTIONS	805427 OUTSTANDING	2,312.50
39681	181486 ACCOUNTS_PAYA 8/30/2022 BLE	BAND SHOPPE	805593 OUTSTANDING	430.80
39678	181487 ACCOUNTS_PAYA 8/30/2022 BLE	VISTA HIGHER LEARNING	805845 OUTSTANDING	10,687.80
39686	181488 ACCOUNTS_PAYA 8/30/2022 BLE	CHARD SNYDER & ASSOCIATES	806236 OUTSTANDING	1,041.00
39645	181489 ACCOUNTS_PAYA 8/30/2022 BLE	FOLLETT SCHOOL SOLUTIONS, INC.	806331 OUTSTANDING	4,108.95
39703	181490 ACCOUNTS_PAYA 8/30/2022 BLE	MCGRAW-HILL SCHOOL EDUCATION	806332 OUTSTANDING	28,353.00
39717	181491 ACCOUNTS_PAYA 8/30/2022 BLE	GREAT NORTHERN CONSULTING, LLC	806367 OUTSTANDING	4,867.63
39688	181492 ACCOUNTS_PAYA 8/30/2022 BLE	VERIZON WIRELESS	806436 OUTSTANDING	1,253.68
39674	181493 ACCOUNTS_PAYA 8/30/2022 BLE	THE UNIVERSITY OF IOWA	806503 OUTSTANDING	149.00
39671	181494 ACCOUNTS_PAYA 8/30/2022 BLE	MODERN LEASING	806608 OUTSTANDING	22,449.10
39697	181495 ACCOUNTS_PAYA 8/30/2022 BLE	JOHNSON, JOSHUA	806873 OUTSTANDING	1,250.00
39682	181496 ACCOUNTS_PAYA 8/30/2022 BLE	CTL CORPORATION	806880 OUTSTANDING	431.31
39695	181497 ACCOUNTS_PAYA 8/30/2022 BLE	GIBSON; CHERIE	806928 OUTSTANDING	220.00
39692	181498 ACCOUNTS_PAYA 8/30/2022 BLE	FIRST ADVANTAGE TAX	807093 OUTSTANDING	480.00
39649	181499 ACCOUNTS_PAYA 8/30/2022 BLE	TEACHER DIRECT	807245 OUTSTANDING	1,060.32
39718	181500 ACCOUNTS_PAYA 8/30/2022 BLE	HAUER MUSIC	807434 OUTSTANDING	145.15
39679	181501 ACCOUNTS_PAYA 8/30/2022	CHANGEPOINT	807721 OUTSTANDING	8,800.00

LEBANON CITY SCHOOL DISTRICT

Reference Number Che	eck Number Type Date	Name	Vendor # Status	Reconcile Date Void Date	Amount
	BLE	LEARNING LLC			
39650	181502 ACCOUNTS_PAYA 8/30/2022 BLE	BRAKE; JACLYN	807768 OUTSTANDING		\$ 127.28
39701	181503 ACCOUNTS_PAYA 8/30/2022 BLE	MCCARTY'S LANDSCAPING LLC	807845 OUTSTANDING		3,700.00
39684	181504 ACCOUNTS_PAYA 8/30/2022 BLE	A BOOK COMPANY, LLC	807922 OUTSTANDING		512.03
39699	181505 ACCOUNTS_PAYA 8/30/2022 BLE	OHIO CAT	808222 OUTSTANDING		1,382.41
39716	181506 ACCOUNTS_PAYA 8/30/2022 BLE	COSN - THE CONSORTIUM	808303 OUTSTANDING		965.00
39651	181507 ACCOUNTS_PAYA 8/30/2022 BLE	O'REILLY AUTO PARTS	808521 OUTSTANDING		18.32
39647	181508 ACCOUNTS_PAYA 8/30/2022 BLE	AMAZON CAPITAL SERVICES	808695 OUTSTANDING		1,968.37
39713	181509 ACCOUNTS_PAYA 8/30/2022 BLE	IMHOFF; NATE	808745 OUTSTANDING		149.00
39663	181510 ACCOUNTS_PAYA 8/30/2022 BLE	RIVERSIDE INSIGHTS	808815 OUTSTANDING		13,081.25
39706	181511 ACCOUNTS_PAYA 8/30/2022 BLE	UNIVERSAL ENVIRONMENTA L	808916 OUTSTANDING		100.00
39714	181512 ACCOUNTS_PAYA 8/30/2022 BLE	HACKATHORNE; DANIEL	809139 OUTSTANDING		1,500.00
39675	181513 ACCOUNTS_PAYA 8/30/2022 BLE	AFFORDABLE LANGUAGE SERVICES	809194 OUTSTANDING		681.25
39707	181514 ACCOUNTS_PAYA 8/30/2022 BLE	ROBERTS; AREN	809341 RECONCILED	8/31/2022	1,250.00
39656	181515 ACCOUNTS_PAYA 8/30/2022 BLE	SCHOOL SPECIALTY LLC	809420 OUTSTANDING		32.34
39646	181516 ACCOUNTS_PAYA 8/30/2022 BLE	SLAVENS; ISAAC	809562 OUTSTANDING		1,250.00
39657	181517 ACCOUNTS_PAYA 8/30/2022 BLE	S&S SCHOOL BUS SEATS AND PARTS	809582 OUTSTANDING		1,178.12
39676	181518 ACCOUNTS_PAYA 8/30/2022 BLE	OHIO DEPT OF AGRICULTURE	809585 OUTSTANDING		35.00
39702	181519 ACCOUNTS_PAYA 8/30/2022 BLE	WILSON LANGUAGE TRAINING	809633 OUTSTANDING		5,757.48
39711	181520 ACCOUNTS_PAYA 8/30/2022 BLE	FOLLETT CONTENT SOLUTIONS	809666 OUTSTANDING		5,354.50
39687	181521 ACCOUNTS_PAYA 8/30/2022 BLE	PURPLE MOONTOWER LLC	809910 OUTSTANDING		6,480.00

LEBANON CITY SCHOOL DISTRICT

Reference Number Ch	neck Number Type Date	Name	Vendor # Status	Reconcile Date Void Date Amount
39680	181522 ACCOUNTS_PAYA 8/30/2022 BLE	NEURON FUEL INC	809912 OUTSTANDING	\$ 5,850.00
39665	181523 ACCOUNTS_PAYA 8/30/2022	CARISSA GEORGE	809920 OUTSTANDING	1,500.00
39715	BLE 181524 ACCOUNTS_PAYA 8/30/2022 BLE	ELIANA STOVER	809921 OUTSTANDING	2,000.00
39700	181525 ACCOUNTS_PAYA 8/30/2022 BLE	HALLIE MARTIN	809922 OUTSTANDING	667.00
39709	181526 ACCOUNTS_PAYA 8/30/2022 BLE	JACOB KOLACZKOWSKI	809923 OUTSTANDING	1,500.00
39664	181527 ACCOUNTS_PAYA 8/30/2022 BLE	KAYLIE BAYLESS	809924 OUTSTANDING	1,750.00
39710	181528 ACCOUNTS_PAYA 8/30/2022 BLE	SEAFINA MEDICA	809927 OUTSTANDING	1,500.00
39670	181529 ACCOUNTS_PAYA 8/30/2022 BLE	TAUNJA KRUCKEBERG	809928 OUTSTANDING	1,080.00
39712	181530 ACCOUNTS_PAYA 8/30/2022 BLE	WORLD RISK MANAGEMENT	809943 OUTSTANDING	13,000.00
39724	181531 ACCOUNTS_PAYA 8/31/2022 BLE	BLICK ART MATERIALS	20520 OUTSTANDING	877.29
39744	181532 ACCOUNTS_PAYA 8/31/2022 BLE	CDW GOVERNMENT INC.	30015 OUTSTANDING	109.33
39723	181533 ACCOUNTS_PAYA 8/31/2022 BLE	DORN'S BUSINESS SOLUTIONS	40690 OUTSTANDING	728.54
39725	181534 ACCOUNTS_PAYA 8/31/2022 BLE	ACCO BRANDS USA LLC	70079 OUTSTANDING	565.00
39720	181535 ACCOUNTS_PAYA 8/31/2022 BLE	GORDON FOOD SERVICE	70449 OUTSTANDING	44,068.15
39737	181536 ACCOUNTS_PAYA 8/31/2022 BLE	OAESA	150000 OUTSTANDING	295.00
39722	181537 ACCOUNTS_PAYA 8/31/2022 BLE	PHILLIPS SUPPLY CO.	160320 OUTSTANDING	14,215.05
39733	181538 ACCOUNTS_PAYA 8/31/2022 BLE	STEVENS; CHRISTA	191839 OUTSTANDING	390.00
39736	181539 ACCOUNTS_PAYA 8/31/2022 BLE	ST. RITA SCHOOL FOR	191940 OUTSTANDING	64,000.00
39747	181540 ACCOUNTS_PAYA 8/31/2022 BLE	THOMAS; BETSY N.	200190 OUTSTANDING	139.89
39745	181541 ACCOUNTS_PAYA 8/31/2022 BLE	LEBANON CITY SCHOOLS	800560 OUTSTANDING	204.75
39734	181542 ACCOUNTS_PAYA 8/31/2022 BLE	CALVERT; HEIDI	801868 OUTSTANDING	185.44
39719	181543 ACCOUNTS_PAYA 8/31/2022 BLE	J.W. PEPPER & SON INC.	802092 OUTSTANDING	759.12
39727	181544 ACCOUNTS_PAYA 8/31/2022 BLE	SUTTON, BARBARA	804278 OUTSTANDING	152.19

LEBANON CITY SCHOOL DISTRICT

Reference Number	Check Number Type Date	Name	Vendor # Status	Reconcile Date Void Date Amount
39743	181545 ACCOUNTS_PAYA 8/31/2022 BLE	GUY; JUSTIN	807083 OUTSTANDING	\$ 445.00
39738	181546 ACCOUNTS_PAYA 8/31/2022 BLE	HESTER; SARAH	807427 OUTSTANDING	12.25
39732	181547 ACCOUNTS_PAYA 8/31/2022 BLE	RIVA, MEGAN	807429 OUTSTANDING	29.84
39726	181548 ACCOUNTS_PAYA 8/31/2022 BLE	HAUER MUSIC	807434 OUTSTANDING	1,205.00
39728	181549 ACCOUNTS_PAYA 8/31/2022 BLE	CHANGEPOINT LEARNING LLC	807721 OUTSTANDING	550.00
39740	181550 ACCOUNTS_PAYA 8/31/2022 BLE	TK ELEVATOR	807974 OUTSTANDING	2,679.37
39742	181551 ACCOUNTS_PAYA 8/31/2022 BLE	MCCORMICK'S GROUP LLC	808516 OUTSTANDING	501.07
39730	181552 ACCOUNTS_PAYA 8/31/2022 BLE	AMAZON CAPITAL SERVICES	808695 OUTSTANDING	314.45
39739	181553 ACCOUNTS_PAYA 8/31/2022 BLE	PANTLING; KEITH	809109 OUTSTANDING	1,500.00
39721	181554 ACCOUNTS_PAYA 8/31/2022 BLE	THE LOCKER ROOM	809440 OUTSTANDING	2,250.00
39741	181555 ACCOUNTS_PAYA 8/31/2022 BLE	AVID SIGNS PLUS LLC.	809483 OUTSTANDING	480.00
39729	181556 ACCOUNTS_PAYA 8/31/2022 BLE	FULCRUM MANAGEMENT SOLUTIONS	809545 OUTSTANDING	12,600.00
39731	181557 ACCOUNTS_PAYA 8/31/2022 BLE	TALKING POINTS	809911 OUTSTANDING	7,650.00
39746	181558 ACCOUNTS_PAYA 8/31/2022 BLE	ROBERT REYNOLDS	809929 OUTSTANDING	97.13
39735	181559 ACCOUNTS_PAYA 8/31/2022 BLE	DJ BLAYDE ENTERTAINMENT LLC	809937 OUTSTANDING	900.00
39788	181560 ACCOUNTS_PAYA 8/31/2022 BLE	AFFORDABLE LANGUAGE SERVICES	809194 OUTSTANDING	81.20
39827	181561 ACCOUNTS_PAYA 8/31/2022 BLE	AIRGAS USA LLC	804036 OUTSTANDING	178.16
39751	181562 ACCOUNTS_PAYA 8/31/2022 BLE	AMAZON CAPITAL SERVICES	808695 OUTSTANDING	3,499.18
39826	181563 ACCOUNTS_PAYA 8/31/2022 BLE	ARAMARK UNIFORM SERVICES	10925 OUTSTANDING	129.24
39834	181564 ACCOUNTS_PAYA 8/31/2022 BLE	AUER, CAMERON	807435 OUTSTANDING	214.36
39821	181565 ACCOUNTS_PAYA 8/31/2022 BLE	AVID SIGNS PLUS LLC.	809483 OUTSTANDING	424.00

LEBANON CITY SCHOOL DISTRICT

39787 39806 39758	181566 ACCOUNTS_PAYA 8/31/2022 BLE 181567 ACCOUNTS_PAYA 8/31/2022 BLE 181568 ACCOUNTS_PAYA 8/31/2022 BLE 181569 ACCOUNTS PAYA 8/31/2022	BECKMAN ENVIRONMENTA L BRANT'S LLC BRICKER &	20330 OUTSTANDING 808907 OUTSTANDING	\$ 133.10 130.52
	BLE 181568 ACCOUNTS_PAYA 8/31/2022 BLE	BRANT'S LLC BRICKER &	808907 OUTSTANDING	130.52
39758	BLE			
	181569 ACCOUNTS PAYA 8/31/2022	ECKLER LLP	20810 OUTSTANDING	432.50
39817	BLE	BROOKS; MARGARET JO	20992 OUTSTANDING	55.00
39811	181570 ACCOUNTS_PAYA 8/31/2022 BLE	BUSKIRK; ROBYN	610032 OUTSTANDING	91.13
39785	181571 ACCOUNTS_PAYA 8/31/2022 BLE	CALLAHAN; RANDY	30048 OUTSTANDING	11.25
39781	181572 ACCOUNTS_PAYA 8/31/2022 BLE	CALVERT; HEIDI	801868 OUTSTANDING	91.38
39793	181573 ACCOUNTS_PAYA 8/31/2022 BLE	CAPITOL VARSITY SPORTS INC.	30071 OUTSTANDING	1,700.00
39837	181574 ACCOUNTS_PAYA 8/31/2022 BLE	CDW GOVERNMENT INC.	30015 OUTSTANDING	852.96
39824	181575 ACCOUNTS_PAYA 8/31/2022 BLE	CORBITT GRAPHICS LLC	809124 OUTSTANDING	650.00
39816	181576 ACCOUNTS_PAYA 8/31/2022 BLE	CORPORATE DOCUMENT SOLUTIONS	31381 OUTSTANDING	321.84
39790	181577 ACCOUNTS_PAYA 8/31/2022 BLE	DAYCOM MEDIA INC	809935 OUTSTANDING	500.00
39818	181578 ACCOUNTS_PAYA 8/31/2022 BLE	DIESEL INJECTION SERVICE CO.	805582 OUTSTANDING	1,245.41
39803	181579 ACCOUNTS_PAYA 8/31/2022 BLE	DISCOVERY EDUCATION INC.	40510 OUTSTANDING	1,488.18
39760	181580 ACCOUNTS_PAYA 8/31/2022 BLE	DORN'S BUSINESS SOLUTIONS	40690 OUTSTANDING	7,430.33
39836	181581 ACCOUNTS_PAYA 8/31/2022 BLE	DUFF; JENNIFER	40813 OUTSTANDING	59.00
39772	181582 ACCOUNTS_PAYA 8/31/2022 BLE	EMERGE IT SOLUTIONS	805427 OUTSTANDING	2,405.00
39828	181583 ACCOUNTS_PAYA 8/31/2022 BLE	ENNIS BRITTON CO. LPA	50660 OUTSTANDING	4,834.10
39784	181584 ACCOUNTS_PAYA 8/31/2022 BLE	M-F ATHLETIC	804902 OUTSTANDING	1,661.35
39829	181585 ACCOUNTS_PAYA 8/31/2022 BLE	FLINN SCIENTIFIC, INC.	60300 OUTSTANDING	79.32
39777	181586 ACCOUNTS_PAYA 8/31/2022 BLE	FOLEY, KRISTA	804186 OUTSTANDING	23.13
39762	181587 ACCOUNTS_PAYA 8/31/2022	FOLLETT	809666 OUTSTANDING	470.20

LEBANON CITY SCHOOL DISTRICT

Reference Number Che	eck Number Type Date	Name	Vendor # Status	Reconcile Date Void Date Amount
	BLE	CONTENT SOLUTIONS		
39810	181588 ACCOUNTS_PAYA 8/31/2022 BLE	FRAMBES; ANITA	808009 OUTSTANDING	\$ 716.00
39820	181589 ACCOUNTS_PAYA 8/31/2022 BLE	FRANKS RESEARCH GROUP LLC	809256 OUTSTANDING	1,200.00
39789	181590 ACCOUNTS_PAYA 8/31/2022 BLE	FRANZ; CLIFTON	802828 OUTSTANDING	42.63
39814	181591 ACCOUNTS_PAYA 8/31/2022 BLE	TYLER FUGATE	809905 OUTSTANDING	850.00
39791	181592 ACCOUNTS_PAYA 8/31/2022 BLE	HANNAH; JOSH	809500 OUTSTANDING	705.00
39761	181593 ACCOUNTS_PAYA 8/31/2022 BLE	HOLTKAMP; MAGGIE	808338 OUTSTANDING	26.39
39774	181594 ACCOUNTS_PAYA 8/31/2022 BLE	HOME DEPOT CREDIT SERVICES	80907 OUTSTANDING	4,706.51
39765	181595 ACCOUNTS_PAYA 8/31/2022 BLE	HTG	807157 OUTSTANDING	1,500.00
39770	181596 ACCOUNTS_PAYA 8/31/2022 BLE	HOUGHTON MIFFLIN	130125 OUTSTANDING	4,526.44
39832	181597 ACCOUNTS_PAYA 8/31/2022 BLE	IANNELLI; DAVID	88000 OUTSTANDING	42.88
39833	181598 ACCOUNTS_PAYA 8/31/2022 BLE	J.W. PEPPER & SON INC.	802092 OUTSTANDING	152.40
39831	181599 ACCOUNTS_PAYA 8/31/2022 BLE	JS LANGUAGES LLC	803721 OUTSTANDING	122.28
39778	181600 ACCOUNTS_PAYA 8/31/2022 BLE	KNOWATOM LLC	809801 OUTSTANDING	62,061.35
39812	181601 ACCOUNTS_PAYA 8/31/2022 BLE	KOCH REFRIGERATION CO.	110442 OUTSTANDING	278.75
39766	181602 ACCOUNTS_PAYA 8/31/2022 BLE	KOI AUTO PARTS	120430 OUTSTANDING	0.00
39804	181603 ACCOUNTS_PAYA 8/31/2022 BLE	LITERACY RESOURCES LLC	808891 OUTSTANDING	865.08
39799	181604 ACCOUNTS_PAYA 8/31/2022 BLE	MANSFIELD OIL COMPANY	807959 OUTSTANDING	35,942.13
39813	181605 ACCOUNTS_PAYA 8/31/2022 BLE	MARSHALL MEMO LLC	806534 OUTSTANDING	270.00
39782	181606 ACCOUNTS_PAYA 8/31/2022 BLE	MCGINNESS, CELESTE	803051 OUTSTANDING	329.00
39794	181607 ACCOUNTS_PAYA 8/31/2022 BLE	MCHALE, ERYN	807451 OUTSTANDING	32.50
39809	181608 ACCOUNTS_PAYA 8/31/2022 BLE	MCHENRY; SHERI	130745 OUTSTANDING	11.25
39815	181609 ACCOUNTS_PAYA 8/31/2022	MENO; JULIE	120644 OUTSTANDING	318.37

LEBANON CITY SCHOOL DISTRICT

Reference Number Che	ck Number Type Date	Name	Vendor # Status	Reconcile Date Void Date Amount
	BLE			
39797	181610 ACCOUNTS_PAYA 8/31/2022 BLE	MINUTEMAN PRESS	131320 OUTSTANDING	\$ 507.28
39792	181611 ACCOUNTS_PAYA 8/31/2022 BLE	MOBILCOMM INC.	131456 OUTSTANDING	997.00
39786	181612 ACCOUNTS_PAYA 8/31/2022 BLE	NYE; TARA	806488 OUTSTANDING	9.38
39825	181613 ACCOUNTS_PAYA 8/31/2022 BLE	O'REILLY AUTO PARTS	808521 OUTSTANDING	608.98
39807	181614 ACCOUNTS_PAYA 8/31/2022 BLE	OAPSA TREASURER	806147 OUTSTANDING	80.00
39768	181615 ACCOUNTS_PAYA 8/31/2022 BLE	OFFICE DEPOT, INC.	150080 OUTSTANDING	912.44
39749	181616 ACCOUNTS_PAYA 8/31/2022 BLE	OHIO CAT	808222 OUTSTANDING	939.04
39763	181617 ACCOUNTS_PAYA 8/31/2022 BLE	OVERLA; RACHEL	808830 OUTSTANDING	810.00
39773	181618 ACCOUNTS_PAYA 8/31/2022 BLE	PALMER; LORI	160043 OUTSTANDING	36.25
39767	181619 ACCOUNTS_PAYA 8/31/2022 BLE	PEARSON EDUCATION INC	140037 OUTSTANDING	4,200.00
39801	181620 ACCOUNTS_PAYA 8/31/2022 BLE	PELLETS INC.	160190 OUTSTANDING	768.00
39783	181621 ACCOUNTS_PAYA 8/31/2022 BLE	PHILLIPS SUPPLY CO.	160320 OUTSTANDING	646.10
39795	181622 ACCOUNTS_PAYA 8/31/2022 BLE	PREMIER OCCUPATIONAL HEALTH	808251 OUTSTANDING	1,955.00
39822	181623 ACCOUNTS_PAYA 8/31/2022 BLE	PRIEST; KATHLEEN	160659 OUTSTANDING	21.38
39775	181624 ACCOUNTS_PAYA 8/31/2022 BLE	R.E.M. COMMUNICATIO NS INC.	805844 OUTSTANDING	14,907.28
39808	181625 ACCOUNTS_PAYA 8/31/2022 BLE	RUMPKE OF OHIO INC.	804873 OUTSTANDING	91.70
39759	181626 ACCOUNTS_PAYA 8/31/2022 BLE	INTERSTATE BILLING SERVICE INC	805667 OUTSTANDING	7,227.06
39798	181627 ACCOUNTS_PAYA 8/31/2022 BLE	RYDALCH; JANIS	180840 OUTSTANDING	35.88
39838	181628 ACCOUNTS_PAYA 8/31/2022 BLE	SAVAGE, EMILY	805709 OUTSTANDING	270.00
39779	181629 ACCOUNTS_PAYA 8/31/2022 BLE	SCHAEFER EDUCATION SOLUTIONS	808699 OUTSTANDING	2,145.00
39802	181630 ACCOUNTS_PAYA 8/31/2022 BLE	SECURE TRANSPORTATIO N	807870 OUTSTANDING	288.50
		22 0	.£ 7.4	

LEBANON CITY SCHOOL DISTRICT

Reference Number	Check Number Type	Date	Name	Vendor # Status	Reconcile Date Void Date Amount
39835	181631 ACCOUNTS_PAYA 8 BLE	3/31/2022	SKILLPATH/NST SEMINARS	802345 OUTSTANDING	\$ 149.00
39764	181632 ACCOUNTS_PAYA 8 BLE	3/31/2022	ANNA SOUTHARD	809915 OUTSTANDING	23.00
39780	181633 ACCOUNTS_PAYA 8 BLE	3/31/2022	ST. RITA SCHOOL FOR	191940 OUTSTANDING	299.00
39805	181634 ACCOUNTS_PAYA 8 BLE	3/31/2022	STOTTS; BRITTANY	809542 OUTSTANDING	190.00
39796	181635 ACCOUNTS_PAYA 8 BLE	3/31/2022	STOTTS; NICK	809098 OUTSTANDING	190.00
39776	181636 ACCOUNTS_PAYA 8 BLE	3/31/2022	STRAWSER; AMY	12100 OUTSTANDING	510.00
39753	181637 ACCOUNTS_PAYA 8 BLE	3/31/2022	SUNRISE COOPERATIVE INC.	807482 OUTSTANDING	2,762.29
39819	181638 ACCOUNTS_PAYA 8 BLE	3/31/2022	SUTTON, BARBARA	804278 OUTSTANDING	107.97
39769	181639 ACCOUNTS_PAYA 8 BLE	3/31/2022	TEACHER DIRECT	807245 OUTSTANDING	135.18
39755	181640 ACCOUNTS_PAYA 8 BLE	3/31/2022	TREETOP PUBLISHING INC.	200518 OUTSTANDING	123.75
39756	181641 ACCOUNTS_PAYA 8 BLE	3/31/2022	USI INSURANCE SERVICES LLC	808281 OUTSTANDING	157,035.00
39757	181642 ACCOUNTS_PAYA 8 BLE	3/31/2022	W.R. HACKETT, INC.	804035 OUTSTANDING	6,268.80
39752	181643 ACCOUNTS_PAYA 8 BLE	3/31/2022	CAPITAL ONE	220900 OUTSTANDING	2,827.36
39830	181644 ACCOUNTS_PAYA 8 BLE	3/31/2022	WIESER EDUCATIONAL	802716 OUTSTANDING	965.44
39823	181645 ACCOUNTS_PAYA 8 BLE	3/31/2022	WOMACK, CARISSA	807394 OUTSTANDING	31.88
39800	181646 ACCOUNTS_PAYA 8 BLE	3/31/2022	ZOLNIER; MELANIE	807920 OUTSTANDING	54.69
39750	181647 ACCOUNTS_PAYA 8 BLE	3/31/2022	RELIASTAR LIFE INSURANCE CO.	905715 OUTSTANDING	2,093.25
39771	181648 ACCOUNTS_PAYA 8 BLE	3/31/2022	SCHOOL EMPLOYEES RETIREMENT	901030 OUTSTANDING	4,060.64
39748	181649 ACCOUNTS_PAYA 8 BLE	3/31/2022	LCSD PAYROLL/MEDICA RE	901041 OUTSTANDING	42,629.22
39754	181650 ACCOUNTS_PAYA 8 BLE	3/31/2022	STATE TEACHERS RETIREMENT SYS	901022 OUTSTANDING	26,780.32
39839	181651 ACCOUNTS_PAYA 8 BLE	3/31/2022	STATE TEACHERS RETIREMENT SYS	901022 OUTSTANDING	338,356.00
39840	181652 ACCOUNTS_PAYA 8 BLE	3/31/2022	SCHOOL EMPLOYEES RETIREMENT	901030 OUTSTANDING	122,334.00

LEBANON CITY SCHOOL DISTRICT

Reference Number	Check Number Type	Date	Name	Vendor #	Status	Reconcile Date	Void Date	Amount
39841	181653 ACCOUNTS_PAYA BLE	8/31/2022	SCHOOL EMPLOYEES RETIREMENT	901030 (DUTSTANDING			\$ 2,672.80
39357	181654 ACCOUNTS_PAYA BLE	8/5/2022	LEBANON CITY SCHOOLS	901040 (OUTSTANDING			3,641.68
39518	181655 ACCOUNTS_PAYA BLE	8/18/2022	EZ-Pay	901023 (OUTSTANDING			1,380.00
39601	181656 ACCOUNTS_PAYA BLE	8/24/2022	LEBANON CITY SCHOOLS	901040 (OUTSTANDING			36.80
39842	181657 ACCOUNTS_PAYA BLE	8/31/2022	WARREN COUNTY ESC	901055 (OUTSTANDING			2,712.12
39843	181658 ACCOUNTS_PAYA BLE	8/31/2022	TUITION	901090 (OUTSTANDING			22,443.71
39844	181659 ACCOUNTS_PAYA BLE	8/31/2022	Robert W. Baird and Co.	901021 (OUTSTANDING			278.41
39845	181660 ACCOUNTS_PAYA BLE	8/31/2022	LEBANON CITIZENS	901035 (OUTSTANDING			214.96
39846	181661 ACCOUNTS_PAYA BLE	8/31/2022	RELIASTAR LIFE INSURANCE CO.	905715 (OUTSTANDING			2,151.75
39847	181662 ACCOUNTS_PAYA BLE	8/31/2022	SWOOSH Insurance Consortium	900005 (DUTSTANDING			638,457.80
39849	181663 ACCOUNTS_PAYA BLE	8/31/2022	LEBANON CITY SCHOOLS	901040 (OUTSTANDING			176.76
Grand Total								\$ 6,311,479.25

Lebanon City School District Bank Reconciliation July 31, 2022

BANK ACCOUNTS

LCNB - OPERATING ACCOUNT CHANGE FUNDS ARBITER PAY START UP DEPOSIT		\$14,969,152.87 \$60.00 \$10,541.00						
INVESTMENT ACCOUNTS								
STAR OHIO - GENERAL (33648) STAR OHIO - BOND RETIREMENT STAR OHIO - CAPITAL PROJECTS STAR OHIO - DOMINOS/ROSALIE SATCHELL SCHOLARSHIP STAR OHIO - EXPENDABLE TRUST SCHOLARSHIPS STAR OHIO - NONEXPENDABLE TRUST SCHOLARSHIPS STAR OHIO - AUDREY AILEEN KITE SCHOLARSHIP RED TREE INVESTMENT FUND HUNTINGTON MONEY MARKET - 1041007845 HUNTINGTON MONEY MARKET - 1041010751 HUNTINGTON - 0242 HUNTINGTON - MONEY MARKET LOUISA JUREY WRIGHT (HC HUNTINGTON - MONEY MARKET GENERAL ACCOUNT (HCS02 HUNTINGTON - HCS 020095 (NetXInvestor) HUNTINGTON - HCS 020103 (NetXInvestor)	\$3,810,529.31 \$132,357.40 \$516,298.31 \$8,346.53 \$16,209.51 \$14,705.35 \$144,705.35 \$143,226.27 \$2,276,095.88 \$4,333,098.77 \$99,530.78 \$1,119,076.16 \$22,193.77 \$20,391.24 \$670.70 \$17,584,059.47							
	TOTAL	\$45,076,543.32						
OUTSTANDING CHECKS								
O/S CHECKS - LCNB OPERATING		(\$205,756.98)						
BANK ADJUSTMENTS								
LCNB PAYROLL BANK ACCT - INTEREST TO BE TRANSFERRED	O TO OPERATING ACCT	3.97						
DEPOSITS IN TRANSIT Account Analysis Charge from Payroll (June) Account Analysis Charge from Payroll (July)		(\$61.72) (\$91.60)						
A	ADJUSTED BANK BALANCE	\$44,870,636.99	•					
BOOK BALANCE / ADJUSTMENTS	8							
	BOOK BALANCE	44,965,292.34	-	\$0.00				
Retui Retui Retui Retui Retui Retui	rned Duplicate Check #180728 rned Duplicate Check #180875 rned Duplicate Check #180838 rned Duplicate Check #180818 rned Duplicate Check #180761 rned Duplicate Check #180705 rned Duplicate Check #180873 rned Duplicate Check #180720	(\$598.84) (\$40,968.49) (\$26,327.25) (\$22,250.00) (\$247.58) (\$13.98) (\$4,117.00) (\$132.21)						
A	\$44,870,636.99							
TIES TO FUND BALANCE ON CASH SUMMARY REPORT								
Reviewed By: $ u$	Jaren Eron	Date: 9/15/22						

Lebanon City School District Payroll Reconciliation August 31, 2022

LCNB Payroll Account - Current Balance	46,982.79
Outstanding Checks	
O/S Checks - LCNB Payroll	(44,590.20)
Deposits in Transit	
Transfer from Operating Account to Cover Account Analysis Charge (August)	61.12
Adjusted Bank Balance	2,453.71
Adjustments	
Interest for August	(3.43)
Deductions remaining to be withheld (quarterly local taxes) Refund of H.S.A. transaction (Kyle Oldiges) - need refunded from Chard-Snyder Refund of SERS for Nicholas Hummel (Processed in June, paid to SERS in July) Additional Ohio state tax from Nicholas Hummel refund H.S.A. funds - overwithheld and overtransferred to Payroll. To be transferred back to OP SunLife Disability - overwithheld and overtransferred to Payroll. To be transferred back to SunLife Critical - overwithheld and overtransferred to Payroll. To be transferred back to SunLife Accident - overwithheld and overtransferred to Payroll. To be transferred back to Employee overpaid - employee paid back net pay, to be transferred to OP	(1,522.53) 30.00 590.08 0.30 (647.00) (105.34) (18.91) (16.98) (759.90)
Adjusted Balance	0.00

Reconciliation Reviewed By: Karen Errin

Lebanon City School District Investment Report For the Month Ending August 31, 2022

						Yield		
			Coupon	Maturity	Purchase	to	Days to	Market
Туре	Issuer	Cost	Rate	Date	Date	Maturity	Maturity	Value
FHLB Note (3130APXH3)	Red Tree Investments	135,000.00	0.80%	11/27/2023	11/29/2021	2.00%	453	130,073.57
FHLM Note (3137EAFA2)	Red Tree Investments	99,868.00	0.25%	12/4/2023	3/5/2021	0.30%	460	95,962.86
FHLB Note (3130ALSG0)	Red Tree Investments	64,909.65	0.25%	3/8/2024	5/24/2021	0.30%	555	61,876.29
FHLB Note (3130APH65)	Red Tree Investments	105,000.00	0.61%	10/25/2024	10/25/2021	0.61%	786	98,237.13
FHLB Note (3130APQ81)	Red Tree Investments	100,000.00	1.00%	11/8/2024	11/8/2021	2.89%	800	94,524.36
FHLM Note (3134GWZV1)	Red Tree Investments	95,000.00	0.65%	10/22/2025	10/23/2020	0.65%	1,148	86,580.49
FHLB Note (3130ALKB9)	Red Tree Investments	90,000.00	0.75%	3/17/2026	3/17/2021	1.09%	1,294	82,235.52
US Treasury Note (91282CAW1)	Red Tree Investments	129,258.59	0.25%	11/15/2023	11/15/2021	1.95%	441	125,170.76
US Treasury Note (91282CBE0)	Red Tree Investments	158,562.50	0.13%	1/15/2024	10/25/2021	0.53%	502	152,906.24
US Treasury Note (9128283P3)	Red Tree Investments	78,968.75	2.25%	12/31/2024	4/21/2022	2.75%	853	77,846.88
US Treasury Bill (912796R27)	Red Tree Investments	99,615.78	0.00%	12/29/2022	12/30/2021	0.38%	120	99,015.50
Certificate of Deposit (856285TF8)	Red Tree Investments	247,132.00	1.60%	4/29/2025	4/29/2020	4.80%	972	236,550.09
Commerical Paper (17327BJ22)	Red Tree Investments	109,224.65	0.00%	9/2/2022	3/11/2022	1.46%	2	109,985.92
Commerical Paper (53948BMG1)	Red Tree Investments	108,537.00	0.00%	12/16/2022	3/25/2022	1.82%	107	108,983.82
Commerical Paper (06369MMT7)	Red Tree Investments	108,372.00	0.00%	12/27/2022	6/30/2022	3.00%	118	108,866.67
Commerical Paper (89119BND4)	Red Tree Investments	98,524.28	0.00%	1/13/2023	4/25/2022	0.17%	135	98,828.10
Commerical Paper (85324UPN7)	Red Tree Investments	107,993.05	0.00%	2/22/2023	5/31/2022	2.51%	175	108,089.41
Commerical Paper (13608BQD9)	Red Tree Investments	107,310.50	0.00%	3/13/2023	6/16/2022	3.34%	194	107,781.74
Commerical Paper (62479MQL0)	Red Tree Investments	107,431.62	0.00%	3/20/2023	6/27/2022	3.24%	201	107,747.20
Commerical Paper (63873KRQ2)	Red Tree Investments	107,082.10	0.00%	4/24/2023	7/29/2022	3.65%	236	107,266.94
Money Market (USBMMF)	Red Tree Investments	15,515.40	0.01%	8/31/2022	8/30/2022	0.01%	-	18,125.37
Money Market	Star Ohio General Fund	3,797,778.13	0.15%	8/31/2022	8/30/2022	0.15%	-	3,817,897.34
Money Market	Star Ohio Bond Retirement	131,914.50	0.15%	8/31/2022	8/30/2022	0.15%	-	132,613.33
Money Market	Star Ohio Capital Projects	514,570.63	0.15%	8/31/2022	8/30/2022	0.15%	_	517,296.62
Money Market	Star Ohio Dominos Scholarship	8,318.59	0.15%	8/31/2022	8/30/2022	0.15%	_	8,362.67
Money Market	Star Ohio Expendable Trust Scholarships	16,155.26	0.15%	8/31/2022	8/30/2022	0.15%	_	16,240.85
Money Market	Star Ohio Nonexpendable Trust Scholarships	14,656.14	0.15%	8/31/2022	8/30/2022	0.15%	_	14,733.78
Money Market	Star Ohio Audrey Aileen Kite Scholarship	142,747.00	0.15%	8/31/2022	8/30/2022	0.15%	_	143,503.21
MMAX (1041010751)	Huntington National Bank	99,439.02	0.02%	8/31/2022	8/30/2022	0.02%	_	99,615.31
MMAX (1041007845)	Huntington National Bank	4,329,104.09	0.02%	8/31/2022	8/30/2022	0.02%	_	4,336,778.94
Money Market	Huntington National Bank	76,682.96	0.03%	8/31/2022	8/30/2022	0.03%		78,852.48
Commercial Paper	Huntington National Bank	10,530,789.07	0.00%	various	various	0.00%		10,492,910.09
Certificates of Deposit	Huntington National Bank	2,000,000.00	various	various	various	various	_	1,695,287.50
FHLB Bond (3130ALRR7)	Huntington National Bank	1,000,000.00	1.00%	1/15/2026	10/28/2021	1.00%	1,233	913,010.00
FHLB Consolidated Bond (3130APHG3)	Huntington National Bank	998,846.85	0.61%	9/26/2024	10/26/2021	0.61%	757	937,940.00
FHLB Consolidated Bond (3130APJZ9)	Huntington National Bank	1,000,000.00	1.20%	10/28/2026	10/28/2021	1.20%	1,519	903,640.00
FHLB Consolidated Bond (3130APKH7)	Huntington National Bank	1,000,000.00	0.70%	10/28/2024	10/28/2021	0.70%	789	937,190.00
TILD Consolidated Bolid (STSUAFKIT/)	Tunungun Nauonai Dank	1,000,000.00	0.7070	10/20/2024	10/20/2021	0.7070	107	951,170.00

Lebanon City School District Interest Income for Month Ending August 31, 2022

Fund Name	Fund Number		Fund Balance	% of Total Fund Balance	Interest to be Allocated		Interest to Post	
General Fund	001	\$	35,871,464.40	95.15%	\$	7,636.73	\$	7,266.31
Lebanon Athletics Facilities PI	003-9008	\$	44,797.09	0.12%	\$	7,636.73	\$	9.07
Construction Fund	003-9008	\$	44,885.32	0.12%	\$	7,636.73	\$	9.09
Food Service Fund	006	\$	620,008.65	1.64%	\$	7,636.73	\$	125.59
Peoples Friends of Academics	008-9002	\$	100,048.72	0.27%	\$	7,636.73	\$	20.27
Classroom Facilities Maint. Fund	034-0000	\$	891,814.96	2.37%	\$	7,636.73	\$	180.65
St. Francis Fund	401-9023	\$	35,706.24	0.09%	\$	7,636.73	\$	7.23
LUMK Fund	401-9123	\$	4,236.84	0.01%	\$	7,636.73	\$	0.86
Lebanon Christian Fund	401-9223	\$	87,140.43	0.23%	\$	7,636.73	\$	17.65
		\$	37,700,102.65	100.00%	•	,,,,,,,,,,,,,,,,,,,,,,,,,,,,,,,,,,,,,,,	\$	7,636.72
		\$	37,700,102.03	100.0076			3	7,030.72
Classroom Facilities LFI Share	004-9003	\$	-	0.00%	\$	6,221.28	\$	-
Classroom Facilities Fund State Share	010-9900	\$	-	0.00%	\$	6,221.28	\$	-
Classroom Facilities Fund Local Share	010-9901	\$	711,813.78	100.00%	\$	6,221.28	\$	6,221.28
		\$	711,813.78	100.00%			\$	6,221.28
Expendable Trust Accounts Administration Scholarship	007-9003	\$	1,062.67	5.04%	\$	31.34	\$	1.58
Dennis Jeffery Scholarship	007-9006	\$	453.59	2.15%	\$	31.34	\$	0.67
Jarod Bennett Scholarship	007-9009	\$	509.45	2.41%	\$	31.34	\$	0.76
Donald L. Palmer Scholarship	007-9013	\$	7,923.53	37.55%	\$	31.34	\$	11.77
Diversity/Achievement Scholarship	007-9017	\$	115.07	0.55%	\$	31.34	\$	0.17
Gloria Taylor Memorial Scholarship	007-9019	\$	10,834.82	51.34%	\$	31.34	\$	16.09
Molly McCool Scholarship	007-9100	\$	202.89	0.96%	\$	31.34	\$	0.30
		\$	21,102.02	100.00%			\$	31.34
Non-Expendable Trust Accounts								
Michael Rourke Scholarship	008-9001	\$	3,353.20	32.19%	\$	28.43	\$	9.15
Ron Lefeber Scholarship	008-9004	\$	7,063.57	67.81%	\$	28.43	\$	19.28
		\$	10,416.77	100.00%			\$	28.43
Bond Retirement Fund	002	\$	9,388,359.54				\$	255.93
PI Fund	003-9099	\$	1,287,174.53				\$	998.31
Audrey Aileen Kite Scholarship	007-9007	\$	138,239.60				\$	276.94
Dominos/Satchell Scholarship	007-9101	\$	7,847.40				\$	16.15
Louisa Wright Scholarship	008-0000	\$	15,084.69				\$	33.01
		\$	49,280,140.98				\$	1,580.34
					Gran	d Total Interest	\$	15,498.11